
coursera

2025

Global Skills Report

Trusted skill insights for a rapidly changing world



Foreword

03

I'm excited to announce the seventh edition of Coursera's annual *Global Skills Report*, offering comprehensive insights on the skill demands shaping the future of work. Drawing on data from our community of more than 170 million learners and how they engage with content from our 350+ university and industry partners, this year's report reveals where skill proficiency is rising around the globe, where gaps remain, and what's driving learner behavior across 100+ countries.

Generative AI (GenAI) has rapidly gained both investment and adoption across sectors.¹ Trends on Coursera mirror this momentum, with GenAI enrollments surging by 195% year-over-year and surpassing 8 million enrollments. In 2025, nearly 700 GenAI courses on our platform have averaged 12 enrollments per minute—a dramatic increase from 1 per minute in 2023 and 8 in 2024—making GenAI the fastest-growing skill category on our platform.²

To better assess global AI readiness this year, we've introduced an AI Maturity Index, which complements our country rankings for proficiency in business, technology, and data skills. The Index combines learner data with IMF and OECD metrics to rank 109 countries on AI research and innovation. Leaders around the world can use it to identify AI learning hotspots, understand regional progress, and pinpoint leading talent hubs.

Beyond AI, the World Economic Forum predicts that 59% of workers will require retraining by 2030 as geoeconomic realignments, technological disruptions, economic uncertainty, and demographic shifts transform the global labor market—making continuous learning crucial.³ Micro-credentials, such as Professional Certificates on Coursera, offer an effective way to build new job skills, with nearly 90% of students valuing them for career progression, and 90% of employers willing to pay a wage premium for them.⁴

As Coursera's new CEO, I'm particularly inspired by how online learning is creating a level playing field for millions of learners across emerging markets, especially in new areas like GenAI. In the past year, GenAI enrollment has more than doubled across Asia Pacific, the Middle East, and Africa. Latin America has seen a 425% increase in GenAI enrollments, the highest anywhere.

I hope the *Global Skills Report 2025* empowers you to take action, whether you're shaping national education strategies, designing corporate learning programs, or aligning curricula with real-world needs. Together, we can unlock opportunities through learning—and build a more resilient, inclusive, and skilled global workforce.



Greg HartChief Executive Officer, Coursera

Table of contents

Foreword	2	Vietnam	25	Brazil	46	04
		Kazakhstan	26	Mexico	47	UT
01		Thailand	27	Colombia	48	Appendix
Overview	4	Indonesia	28	The Middle East and North Africa	49	Methodology
		Malaysia	29			About Coursera
The global skills landscape in 2025	5	The Philippines	30	United Arab Emirates	52	Endnotes
How to read this report	9	India	31	Qatar	53	
				Saudi Arabia	54	
02		Europe	32	Egypt	55	
	10	Switzerland	35	North America	56	
Global skill rankings	12	Germany	36			
Global overview	13	France	37	Canada	59	
		United Kingdom	38	United States	60	
03		Spain	39	Sub-Saharan Africa	61	
Regional skill trends	19	Turkey	40	Botswana	64	
Asia Pacific	20	Latin America and the Caribbean	41	South Africa	65	
Asia Pacific				Nigeria	66	
Singapore	23	Peru	44			
Korea, Republic of	24	Chile	45			

Appendix	67
Methodology	68
About Coursera	76
Endnotes	77

Overview

"

Things are changing faster than ever before, which means that our employees need to be reskilled now more than ever. If we don't have people with the right skills, then we can't grow our business. Everybody at Siemens is convinced that reskilling through L&D is extremely important.



Bas PutsGlobal Head of Learning & Skill
Architecture, Siemens



The global skills landscape in 2025

GenAl adoption fuels global skill demands

In 2023, early adopters flocked to GenAl, with approximately one person per minute enrolling in a GenAl course on Coursera⁵—a rate that rose to eight per minute in 2024.⁶ Since then, GenAl has continued to see exceptional growth, with global enrollment in GenAl courses surging 195% year-over-year—maintaining its position as one of the most rapidly growing skill domains on our platform. To date, Coursera has recorded over 8 million GenAl enrollments, with 12 learners per minute signing up for GenAl content in 2025 across our catalog of nearly 700 GenAl courses.⁷

Driving this surge, 94% of employers say they're likely to hire candidates with GenAI credentials, while 75% prefer hiring less-experienced candidates with GenAI skills over more

experienced ones without these capabilities.⁸ Demand for roles such as AI and Machine Learning Specialists is projected to grow by up to 40% in the next four years.⁹ Mastering AI fundamentals—from prompt engineering to large language model (LLM) applications—is essential to remaining competitive in today's rapidly evolving economy.

Countries leading our new AI Maturity Index—which highlights regions best equipped to harness AI innovation and translate skills into real-world applications—include global frontrunners such as Singapore, Switzerland, and the United States.

Insights in action

Businesses

Integrate role-specific GenAI modules into employee development programs, enabling teams to leverage AI for efficiency and innovation.

Governments

Scale GenAI literacy initiatives—especially in emerging economies—to address talent shortages and foster human-machine capabilities needed to future-proof digital jobs.

Higher education

Embed credit-eligible GenAI learning into curricula, ensuring graduates enter the workforce job-ready.

Learners

Focus on GenAl courses offering real-world projects (e.g., prompt engineering) that help build skills for in-demand roles.

Cybersecurity enrollments rise rapidly, but still lag behind demand

Cybersecurity enrollments on Coursera rose in 2025—up 106% in Latin America, 20% in Europe, and 14% in Asia Pacific year-over-year. This momentum follows heightened worries about data protection as GenAI accelerates the creation (and vulnerability) of sensitive data. 10

Globally, nearly five million additional cybersecurity professionals are needed, 11 and two-thirds of employers cite skill gaps as a barrier to adopting emerging tech. 12 Security Management Specialist ranks among the top five fastest-growing roles, yet less than half of organizations feel "highly prepared" to defend against Al-driven cyber threats. 13 Filling the cybersecurity gap demands urgent, multifaceted upskilling.

04

Insights in action

Businesses

Launch cybersecurity training aligned to specific roles to tackle skilled-professional shortages.

Governments

Partner with educational institutions and industry to create micro-credential pathways that include artificial intelligence (AI)/machine learning (ML) applications, bolstering security and mitigating cyber threats.

Higher education institutions

Offer expanded curricula in cloud security, threat management, and data governance to meet the projected 33% growth in information security analyst roles by 2033.¹⁴

Learners

Earn specialized cyber certifications (e.g., Foundations of Cybersecurity by Google) to stand out, as 90%+ of employers value verified skills.¹⁵

Micro-credentials improve learner employability, signaling key skills to employers

By 2030, an estimated 92 million jobs will be displaced, while 170 million new ones will be created—a net gain of 78 million roles. ¹⁶ Eighty-five percent of employers say they need to upskill their workforce just to keep pace, and 70% plan to hire talent with new capabilities in areas like data science, cloud computing, and GenAl. ¹⁷ This transformation means micro-credentials are more vital than ever for establishing skills and career readiness.

Employers worldwide increasingly see microcredentials as a key advantage for job seekers. Ninety-one percent believe employees with micro-credentials demonstrate higher proficiency in core competencies. Students agree: 94% report micro-credentials accelerate career development, and nearly 9 in 10 say they bolster competitiveness in a changing work environment. Meanwhile, 94% of higher

education leaders say micro-credentials improve graduates' long-term career outcomes.²⁰

Coursera data confirms this rising demand, with positive growth in Professional Certificate enrollments across all regions, including 37% growth in North America—the highest of any region—and 36% in the Middle East and North Africa over the past year.

Insights in action

Businesses

Recognize industry-aligned micro-credentials in hiring and promotion. Encourage employees to earn specialized certificates.

Governments

Embed micro-credentials into public upskilling programs to help job seekers transition faster into high-demand fields.

Higher education

Offer credit-recommended Professional Certificates that can build toward degree programs, attracting learners who want jobrelevant qualifications.

Learners

Pursue <u>Professional Certificates</u> in growth areas (e.g., GenAl, cybersecurity, data analytics) to stand out to employers.



As employers and employees ramp up AI usage in hiring, microcredentials grow even more valuable. Verified credentials give companies confidence that a candidate truly possesses the specialized skills listed on their résumé—particularly crucial in an era when GenAI can produce hundreds of "lookalike" applications.²¹ Learn more in the Micro-Credentials Impact Report 2025.



Geoeconomic fragmentation is one of the primary factors driving the explosive demand for cybersecurity professionals. In this increasingly divided world, these skills are business-critical for securing networks and data.



Sam Grayling
Insights Lead,
World Economic Forum

GenAI skill gaps persist despite women's rising participation in online learning

Women now represent 46% of Coursera's global learner base, with some countries demonstrating gender parity or higher. For instance, Kazakhstan

boasts 56% women learners across all courses, with women making up 43% of learners specifically in GenAI courses—the lowest gender gap in this report. Despite these bright spots, women globally still account for only about one-third of total GenAI enrollments.²²

Our playbook *Closing the Gender Gap in GenAI Skills* highlights barriers like limited mentorship, confidence gaps, and uncertainty about Al's practical relevance—all of which can dissuade women from enrolling or persisting in advanced GenAI courses. Coursera data shows that women are six times more likely to enroll in beginner-level GenAI courses than intermediate ones, and average enrollment rises from 23% to 30% whenever a STEM course includes at least one woman instructor.²³

Geography also matters. In parts of the Middle East, North Africa, and Sub-Saharan Africa— where women learners make up 30–35% of enrollments—ambitious national upskilling initiatives coexist with cultural and resource constraints. Excluding women from AI design risks reinforcing biases in large language models and hindering equal hiring practices. Providing flexible credentials, confidence-building resources, and more women role models is crucial to achieving inclusive, AI-driven growth.

Insights in action

Businesses

Sponsor women-focused GenAI programs, highlight women AI leaders, and offer incentives, with additional support for working mothers and minority groups.

Governments

Prioritize funding for AI training for women and integrate "no-coding prerequisite" AI/ML boot camps into national training programs to widen opportunities and improve gender parity.

Higher education

Embed GenAI micro-credentials into degree pathways and recruit women instructors to expand role models in AI.

Learners

Seek communities and scholarships designed for women in AI; advance from beginner-friendly AI courses into higher-level tracks to build confidence and mastery.



New Coursera playbook

Closing the Gender Gap in GenAI Skills

GenAI skill gaps persist despite women's rising participation in online learning. This guide breaks down the challenges women face and offers solutions to help them succeed.

Read the playbook

Skill gaps threaten global competitiveness, prompting employers to invest in upskilling

Two-thirds of employers regard skill shortages as a major barrier to business growth, and in countries like Germany, unfilled vacancies cost an estimated \$339 billion (1.3% of GDP). ²⁴ Meanwhile, 85% of organizations plan to upskill and/or reskill employees—particularly in Al and data roles—as core skill sets may shift by 40% by 2030. ²⁵

Countries climbing Coursera's global rankings show fewer skill gaps in GenAI and cybersecurity, better equipping them for AI's impact on labor markets. Closing gaps elsewhere can help economies leverage emerging technologies like cloud computing and GenAI without leaving segments of the workforce behind.

Insights in action

Businesses

Conduct skill audits and tie learning roadmaps to priority roles (e.g., Data Analysts, Al Engineers). Offer learning incentives for highdemand courses.

Governments

Offer tax breaks and grant funding for organizations leading workforce retraining programs that are aligned with national digital strategies.

Higher education

Form industry partnerships to ensure curricula stay aligned with job-market needs.

Learners

Focus on data literacy training (e.g., Excel, Python, basic ML) to remain competitive in a shifting, tech-driven economy.

Skills-first learning transforms talent pipelines, driving skillsbased organizations

Ninety-seven percent of employers say they have adopted or are exploring skills-based hiring—a model that focuses on verified skills alongside traditional degrees. ²⁶ This transition is accelerating as AI screening tools and mass résumé submissions—potentially AI-generated—raise concerns about hiring bias and inflated qualifications. ²⁷

Consequently, skills-first learning is driving a wave of skills-based organizations, where validated proficiencies (e.g., through the completion of Professional Certificates) guide everything from recruitment to advancement.

Meanwhile, more than half of CEOs expect labor and skills shortages to significantly affect profitability over the next decade. By centering hiring on documented competencies, businesses can more accurately identify job-ready talent, reduce turnover, and streamline career pathways.

Competency-based assessments further bolster recruiters' confidence that they're bringing in high-quality candidates, bridging education and employment gaps more seamlessly.

Insights in action

Businesses

Evolve into skills-based organizations by emphasizing robust skill tests, validated microcredentials, and job postings built around key proficiencies instead of blanket experience.

Governments

Offer incentives for companies to implement skills-first learning programs, enabling unemployed or transitioning workers to earn high-value credentials.

Higher education

Infuse degree curricula with real-world projects to produce graduates with proven, verifiable skill sets—particularly in Al-driven domains.

Learners

Seek credentials with capstone components (e.g., Professional Certificates) to demonstrate proficiency in an evolving, skills-first hiring landscape.

How to read this report

The Global Skills Report
presents comprehensive
skill and credential trends at
country, regional, and global
levels, leveraging insights from
Coursera's 170M+ learners.

Understanding Coursera's skills taxonomy

Coursera organizes skills into three hierarchical categories, from broadest to most specific: domains, competencies, and skills. Within our regional and country spotlights, the term "top skills" specifically refers to the most granular category.

Domains represent broad skill categories, limited in this report to business, technology, and data science.

Competencies represent skill areas within each domain, more specific than domains but broader than individual skills. For example, accounting and communication are competencies within the business domain.

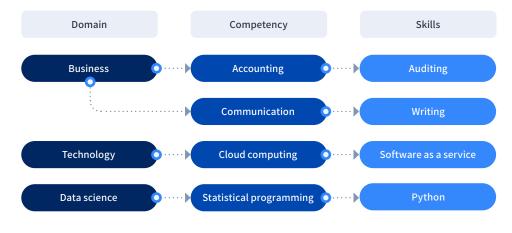
Skills represent the most granular and specific skill areas—for example, auditing (under accounting) and writing (under communication).

How to read skill rankings

Our skill rankings demonstrate how learners from 109 countries perform across business, technology, and data science. The report includes rankings at the global, regional, and country levels.

To offer a holistic view of skill proficiency, our ranking methodology balances Coursera learner proficiency scores with robust third-party data, detailed below. This year, we increased the emphasis on critical third-party metrics to ensure a more comprehensive assessment, complementing the insights provided by Coursera data.

Skills taxonomy example



(1) Explore the <u>methodology</u> section for the complete list of skills featured in this report.

Example (Skills ranking components)

Global rank	Country	Coursera skill proficiency	Global Innovation Index (GII)	Labor force participation rate	Human Capital Index (HCI)	GDP per capita
89	India	25%	38.10	57.92%	0.49	\$2,480.79

Combined, these scores produce the final proficiency index, which informs our global, regional, and country rankings.

A country's overall rank indicates its combined performance across all three domains: business, technology, and data science. Domain proficiency scores are expressed as percentiles (0–100%), where a higher percentile indicates greater skill proficiency.

Example (Global skill rankings)

Regional rank	Global rank	Quartile	Country	Business	Technology	Data science
1	1	Cutting-edge	Switzerland	100%	99%	100%
1	4	Cutting-edge	Singapore	98%	100%	96%
1	45	Competitive	Peru	51%	59%	66%

Skill ranking formula

A country's skill proficiency score is calculated as:

25%

learner skill proficiency on Coursera

+

75%

third-party skill indicators

- Global Innovation Index (GII)²⁹ assesses innovation capabilities
- Labor force participation³⁰ measures labor market alignment
- Human Capital Index (HCI)³¹ and GDP per capita³²—reflects economic skill application

All third-party metrics are equally weighted.

Quartile definitions

A country's on-platform skill percentile and third-party data are weighted 25/75 to calculate the final country rankings overall and by domain. The percentile rankings are then divided into four quartiles:

- Cutting-edge (Ranks 1–28): 75–100 percentile
- Competitive (Ranks 29–55): 50–74 percentile
- Emerging (Ranks 56-82): 25-49 percentile
- Lagging (Ranks 83–109): 0–24 percentile

01 02 03

How to read enrollment trends

Enrollment trends analyze learner engagement with competencies, skills, and targeted roles globally, regionally, and by country, comparing data from March 2024–February 2025 against the prior year.

04

Trends are categorized as follows:

- Year-over-year (YoY) enrollment growth: Tracks enrollment changes for high-demand skills like cybersecurity, GenAI, critical thinking, employerpriority skills, and Professional Certificates.
- Women learners on Coursera: Represents the percentage of women among all learners on Coursera. Subcategories—women enrolled in GenAl courses, Professional Certificates, and STEM courses—include the share of women enrolled in these specific courses out of all learners in those respective categories.
- Top employer skills: Captures growth in Coursera enrollments for skills emphasized in the World Economic Forum's Future of Jobs Report 2025, including artificial intelligence and machine learning (AI/ML), curiosity, creative thinking, customer service, self-motivation, resilience, self-awareness, talent management, and systems thinking.

- Top learner skills (over-indexing skills):
 Highlights competencies, skills, or roles
 that learners in specific countries or regions
 disproportionately enroll in compared to the global average.
- Most popular content: Identifies courses, Guided Projects, and Professional Certificates with the highest enrollments.

Interpreting recommended content by country

Country spotlights also feature curated content recommendations aligning with the country's top skills and target roles. These recommendations, selected by Coursera's content curation experts, serve as a guide for developing large-scale learning programs.

We begin by over-indexing the skills that appear most frequently (and at disproportionately higher rates) among learners in a given market. We then cross-reference these skill insights with employer-prioritized trends. This dual approach ensures that each recommendation set (1) reinforces areas of current strength while (2) addressing emerging skill gaps.

Labor force on Coursera

The labor force percentage on Coursera for a country is calculated by dividing the number of active learners on Coursera—part of the workingage population—by the total labor force of that country. According to the International Labour Organization, the labor force includes individuals between the ages of 15 and 64. 33 Active learners are individuals who have engaged with at least one Coursera course item within the past year.

This metric shows a country's commitment to ongoing learning and skill-building. High participation rates suggest strong growth potential, adaptability to change, and attractiveness to businesses, boosting a country's readiness for future development.

New Al Maturity Index

Introducing our new AI Maturity Index—a powerful tool for understanding and advancing global AI innovation. Leaders can use this Index to:

- See the rankings of 109 countries in Al innovation and advancement.
- Track GenAI skills growth and identify where learning, innovation, and expertise are thriving.
- Equip institutions and individuals with crucial AI capabilities to close skills gaps.

· Identify the world's leading AI talent hubs.

The AI Maturity Index uses Coursera data combined with third-party metrics on AI preparedness and academic publications to highlight the strength of AI research, innovation, and learning worldwide. Here's how it's calculated:

AI maturity formula

Coursera AI data (% of total score)

- AI Enrollments (.5)
- Al Proficiency (.5)

+

Publications in AI per million of working population, OECD (% of total score)³⁴

+

Al Preparedness Index, IMF (3/3 of total score)35

- Digital Infrastructure (% of total score)
- Innovation & Economic Integration (1/6 of total score)
- Human Capital & Labor Market Policies (% of total score)
- Regulation & Ethics (% of total score)

This composite score evaluates how prepared a country is for leveraging AI effectively.


13 (

Global skill rankings

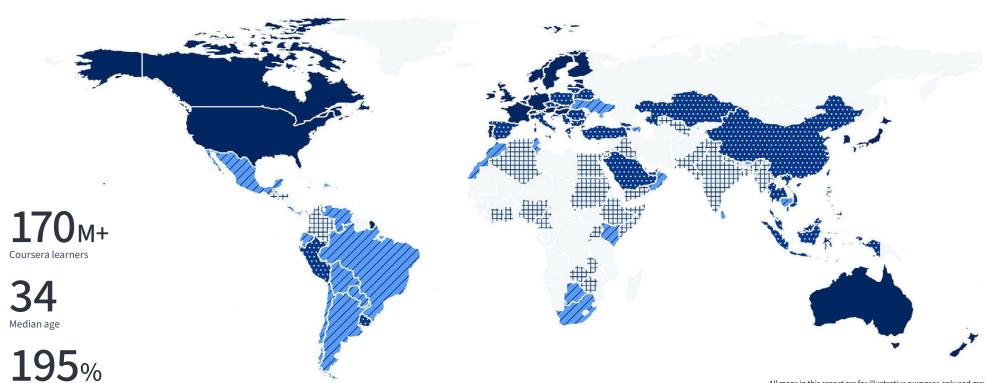


We're proud that the Google Career Certificates and Google AI Essentials programs are helping people at all experience levels learn new skills and expand their opportunities.









All maps in this report are for illustrative purposes only and may not represent precise geographical and political boundaries.

coursera

GenAI enrollment YoY

Global Skills Report 2025 | Global skill rankings

13

Global skill ranking categories

Global skills rankings are calculated using a 25/75 blend of Coursera skill proficiency and third-party data.

Cutting-edge

Rankings 1-28

Where they are
Primarily Europe and Asia Pacific
countries, plus North America

77% Average skill proficiency percentile on Coursera
53.64 Average Global Innovation Index score
78.06 Average Labor Force Participation rate

Average Human

Capital Index

\$56,714 Average GDP per capita

Competitive

Rankings 29-55

\$21,444

Where they are Primarily Europe and Asia Pacific, with notable Middle East and Latin America representation

Average skill proficiency percentile on Coursera

36.38 Average Global Innovation Index score

73.45 Average Labor Force Participation rate

0.65 Average Human Capital Index

Average GDP per capita



Emerging

Rankings 56-82

Where they are

\$10,918

Predominantly Latin America, Sub-Saharan Africa, Middle East, and select countries from Asia Pacific and Europe

Average skill proficiency percentile on Coursera

25.97 Average Global Innovation Index score

66.93 Average Labor Force Participation rate

0.55 Average Human Capital Index

Average GDP per capita

Lagging

Rankings 83-109

Where they are Mainly Sub-Saharan Africa, Asia Pacific, and Middle East and North Africa, with some Latin American countries

Average skill proficiency percentile on Coursera

21.39 Average Global Innovation Index score

57.39 Average Labor Force Participation rate

0.47 Average Human Capital Index

\$2,838 Average GDP per capita

0.76

Global trends at a glance

Coursera's latest data drawn from 170 million learners captures the growing impact of global learning.

Forty-six percent of learners engage via mobile devices, with an average age of 34. Women are making significant strides, representing 46% of the learner base, with presence in critical fields such as GenAl (30%), Professional Certificates (25%), and STEM (34%).

Enrollment trends reveal demand for skills in key areas: Courses in critical thinking surged by 28%, cybersecurity by 11%, and GenAl by 195%. Professional Certificate enrollments also grew by 32%, highlighting the growing global demand for industry-recognized micro-credentials.

These trends show a strong shift toward agile learning, with Coursera providing education access to learners everywhere.

Enrollment trends

GenAI enrollment	↑ 195%
Critical Thinking enrollment	128%
Cybersecurity enrollment	11%
Professional Certificate enrollment	↑32%

Women learners on Coursera	46%
Women enrolled in GenAI courses	30%
Women enrolled in Professional Certificates	25%
Women enrolled in STEM courses	34%

Top courses



coursera

Global skill rankings

Global skill proficiency rankings across business, technology, and data science for 109 countries, based on the performance of learners on Coursera and key economic indices.

Global rank	Country		
1	Switzerland		
2	Netherlands		
3	Sweden		
4	Singapore		
5	Finland		
6	Denmark		
7	Norway		
8	Luxembourg		
9	Germany		
10	Austria		
11	Canada		
12	New Zealand		
13	Hong Kong		
14	Korea, Republic of		
15	Cyprus		
16	Ireland		
17	Japan		
18	Israel		
19	Belgium		

Global rank	Country
20	Estonia
21	France
22	United Kingdom
23	Australia
24	Latvia
25	Portugal
26	Slovakia
27	United States
28	Hungary
29	Lithuania
30	Czech Republic
31	Italy
32	Croatia
33	Vietnam
34	Poland
35	Spain
36	Greece
37	Kazakhstan
38	United Arab Emirates

Global rank	Country
39	China
40	Qatar
41	Serbia
42	Thailand
43	Belarus
44	Bulgaria
45	Peru
46	Armenia
47	Indonesia
48	Taiwan
49	Uruguay
50	Malaysia
51	Bahrain
52	Romania
53	Georgia
54	Saudi Arabia
55	Turkey
56	Botswana
57	Chile
58	Puerto Rico

Global rank	Country
59	Trinidad and Tobago
60	Rwanda
61	Jamaica
62	Brazil
63	Paraguay
64	Dominican Republic
65	Cambodia
66	Bolivia
67	Sri Lanka
68	Azerbaijan
69	Kuwait
70	Ukraine
71	Morocco
72	Argentina
73	Tunisia
74	Bhutan
75	Oman
76	Kenya

Global rank	Country
77	Costa Rica
78	Venezuela
79	Mexico
80	Panama
81	South Africa
82	Ecuador
83	Jordan
84	Lebanon
85	Colombia
86	Zimbabwe
87	Egypt
88	The Philippines
89	India
90	Ghana
91	Nigeria
92	Cameroon
93	Zambia
94	Uzbekistan
95	Uganda
96	Bangladesh

Country
Honduras
Cote d'Ivoire
Myanmar
El Salvador
Ethiopia
Guatemala
Iraq
Somalia
Pakistan
Algeria
Nepal
Sudan
Yemen

New Al Maturity Index

Discover how countries stack up in AI learning, research, and innovation with our new AI Maturity Index—a comparative analysis of global AI readiness.

Global rank	Country
1	Singapore
2	Denmark
3	Switzerland
4	United States
5	Finland
6	Luxembourg
7	Netherlands
8	Sweden
9	Norway
10	Australia
11	Estonia
12	New Zealand
13	United Kingdom
14	Germany
15	Austria
16	Canada
17	Israel
18	Korea, Republic of
19	Ireland
20	Japan

Global rank	Country
21	Hong Kong
22	Cyprus
23	France
24	Belgium
25	Portugal
26	Lithuania
27	Czech Republic
28	Spain
29	Italy
30	Latvia
31	Malaysia
32	United Arab Emirates
33	China
34	Slovakia
35	Greece
36	Poland
37	Saudi Arabia
38	Croatia
39	Chile
40	Romania

Global rank	Country
41	Taiwan
42	Bulgaria
43	Indonesia
44	Hungary
45	Qatar
46	India
47	Serbia
48	Thailand
49	Uruguay
50	Turkey
51	Kazakhstan
52	Costa Rica
53	Uzbekistan
54	Mexico
55	Oman
56	Bahrain
57	Georgia
58	Ukraine
59	Brazil
60	The Philippines

Global rank	Country
61	South Africa
62	Jordan
63	Colombia
64	Armenia
65	Panama
66	Peru
67	Vietnam
68	Tunisia
69	Argentina
70	Azerbaijan
71	Belarus
72	Kuwait
73	Dominican Republic
74	Lebanon
75	Puerto Rico
76	Trinidad and Tobago
77	Ecuador
78	Kenya
79	Sri Lanka
80	Morocco

Global rank	Country
81	Ghana
82	Bhutan
83	Jamaica
84	Rwanda
85	Botswana
86	Egypt
87	Paraguay
88	Zambia
89	Guatemala
90	El Salvador
91	Pakistan
92	Bangladesh
93	Algeria
94	Cambodia
95	Somalia
96	Bolivia
97	Cote d'Ivoire
98	Uganda
99	Nepal
100	Cameroon
101	Nigeria
102	Honduras

Global rank	Country
103	Myanmar
104	Zimbabwe
105	Iraq
106	Venezuela
107	Yemen
108	Ethiopia
109	Sudan



Generative AI will be integral to the future of education, but its adoption demands careful consideration. Instead of letting AI replace creativity and critical thinking, we must guide people to use it as a tool to enhance these skills.



Dr. Jules WhiteSenior Advisor to the Chancellor on Generative
AI, Vanderbilt University

2

03

Regional skill trends



In the context of globalization and digitalization, it is imperative to establish a flexible and open national education system that fosters continuous learning and enhances professional skills.



Sayasat Nurbek
Minister of Science and
Higher Education, Kazakhstan



3 (

Asia Pacific

56.4м

45%

Coursera learners Learning on mobile

32 Median age 132%

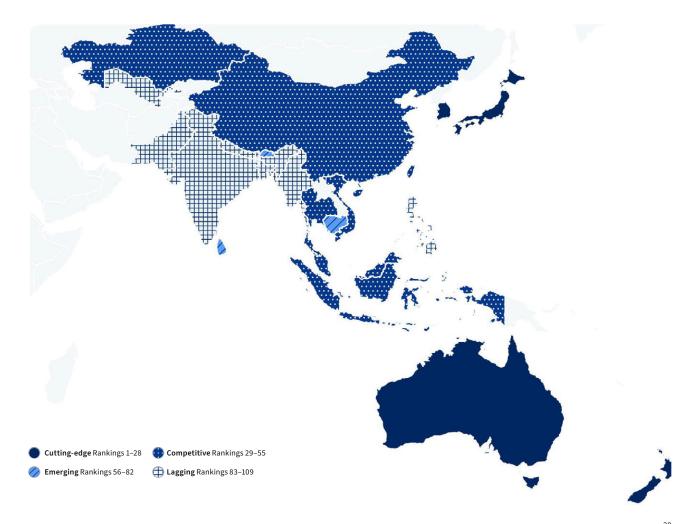
GenAI enrollment YoY

66

In an era of constant change, keeping our learning systems aligned with today's realities ensures that education remains a powerful tool for personal growth and societal progress.



Dr. Jamil AhmadMember IT, Higher Education
Commission (HEC), Pakistan



02

03

04

Asia Pacific

Enrollment trends

With over 56 million Coursera learners, Asia Pacific (APAC) continues to lead the world in GenAI adoption, anchored by India, which now has the most GenAI course enrollments globally. Employers across the region strongly value industry-aligned micro-credentials, with 95% believing these credentials equip graduates with immediately applicable job skills—the highest rate worldwide. Reflecting this confidence, 97% of APAC employers are prepared to offer higher starting salaries to candidates with microcredentials, far surpassing global averages. 37

Emerging markets show remarkable AI momentum: Vietnam's GenAI enrollments surged 417% and Indonesia's grew 237% year-over-year. 38 Meanwhile, established leaders such as Singapore, ranked #1 in APAC across competencies and the AI Maturity Index, are addressing significant talent shortages through focused credential pathways and national programs like SkillsFuture. 39 Complementing these efforts, Malaysia's

Digital Economy Blueprint and IndiaAl—India's ambitious Al workforce strategy—reinforce APAC's comprehensive, inclusive approach to digital transformation.^{40,41}

By strategically investing in practical, industry-recognized credentials and aligning national initiatives with employer needs, APAC governments, educational institutions, and companies are collectively forging a workforce prepared to meet the demands of a rapidly evolving digital economy.

Women learners on Coursera	42%
Women enrolled in GenAI courses	29%
Women enrolled in Professional Certificates	26%
Women enrolled in STEM courses	32%

Regional enrollment trends

0	
GenAI enrollment	↑132%
Critical Thinking enrollment	↑12%
Cybersecurity enrollment	14%
Professional Certificate enrollment	129%

Recommended content

Гор	GenAl	cours	es

Google	Google AI Essentials

Google Cloud	Introduction	to Generative AI

⊗DoepLearning.Al Generative Al for Everyone





1 5 1 4 1 1

Top Professional Certificate

Google	Professional Certificate	(8
Google	Google Project Management: Professional Certificate	

Google Cybersecurity Professional Certificate









Asia Pacific

Regional skill rankings

Regional rank	Global rank	Country	Business	Technology	Data science	Al Maturity Index
1	4	Singapore	98%	100%	96%	1
2	12	New Zealand	92%	92%	85%	12
3	13	Hong Kong	87%	88%	84%	21
4	14	Korea, Republic of	80%	86%	91%	18
5	15	Cyprus	90%	83%	86%	22
6	17	Japan	76%	84%	90%	20
7	23	Australia	83%	80%	83%	10
8	33	Vietnam	64%	78%	71%	67
9	37	Kazakhstan	68%	79%	56%	51
10	39	China	67%	62%	72%	33
11	42	Thailand	54%	72%	57%	48
12	47	Indonesia	41%	58%	60%	43
13	48	Taiwan	61%	48%	62%	41
14	50	Malaysia	57%	55%	53%	31
15	65	Cambodia	40%	33%	50%	94
16	67	Sri Lanka	28%	42%	39%	79



A country's overall rank indicates its combined performance across all three domains: business, technology, and data science. Domain proficiency scores are expressed as percentiles (0–100%), where a higher percentile indicates greater skill proficiency.

Regional rank	Global rank	Country	Business	Technology	Data science	Al Maturity Index
17	74	Bhutan	33%	51%	19%	82
18	88	The Philippines	29%	21%	17%	60
19	89	India	18%	22%	20%	46
20	94	Uzbekistan	9%	41%	6%	53
21	96	Bangladesh	17%	14%	12%	92
22	99	Myanmar	12%	17%	9%	103
23	105	Pakistan	6%	8%	2%	91
24	107	Nepal	2%	5%	7%	99



At BAC Education, we believe that equipping learners with future-ready skills is key to unlocking personal and professional transformation. Through our partnership with Coursera, we're empowering students to access world-class content that bridges the gap between education and employability.



Jennifer Low
Chief Experience Officer,
BAC Education Group

Country spotlight

Singapore

Singapore now ranks #1 in Asia Pacific across competencies and is globally ranked #1 in the Al Maturity Index. With 36% of its labor force actively learning on Coursera—the highest in APAC and second-highest globally—Singapore demonstrates world-leading commitment to skill-building.

Despite 97% of businesses running AI programs (compared to 88% globally), 42 83% report significant talent shortages.43 Only half of employees believe their industries fully leverage GenAI,44 emphasizing the urgency for inclusive upskilling initiatives, particularly for women and younger workers most exposed to AIrelated disruption.45

(i) Singaporeans can use their SkillsFuture Credit for a 12-month Coursera subscription, providing access to 7,700+ courses, 2,500 Guided Projects, and 130 Professional Certificates to build in-demand skills. See terms and limitations.46

4	3 Business	5 Data
Global	1	1
rank	Tech	Al

Key stats

Coursera learners	1.3M
Labor force on Coursera	36%
Learning on mobile	30%
Median age	35

Women learners on Coursera	45%
Women enrolled in GenAI courses	32%
Women enrolled in Professional Certificates	26%
Women enrolled in STEM courses	34%

Enrollment trends

Ge	enAI enrollment	105%	
Cr	itical Thinking enrollment	↑51%	
Су	bersecurity enrollment	↑ 28%	
Pr	ofessional Certificate enrollment	↑ 39%	
Тс	p employer skills		
1.	Artificial Intelligence (AI) and Machine Learning (ML)	↑ 71%	
2.	Customer Service	1 54%	
3.	Creative Thinking	1 21%	
4.	Systems Thinking	↓ 2%	
5.	Self-Awareness	₩ 8%	
То	p GenAl course		
	Google Google AI Essentials		

Google Data Analytics

Professional Certificate

Top learner skills

- 1. Advanced Analytics
- 2. Statistical Programming
- 3. Statistical Machine Learning
- 4. Financial Systems
- 5. Capital Markets
- 6. Environment Health and Safety
- Database Theory
- 8. Securities (Finance)
- 9. R Programming
- 10. User-Centered Design

Recommended content

B



coursera

Global Skills Report 2025 | Regional skill trends | Asia Pacific

 $Country\, spotlight$

02

Top 20 AI innovator

Korea, Republic of

In Korea, all organizations surveyed in the *Future* of *Jobs Report 2025* are actively running Al programs, significantly above the global average of 88%. ⁴⁷ With 92% of employers planning to hire talent with emerging tech skills such as Al, ML, and cybersecurity, ⁴⁸ these technologies are clearly pivotal to future competitiveness. Coursera data supports this trend, with GenAl enrollments increasing by 66% year-over-year—and the Al Maturity Index placing Korea among the top 20 countries. The government further reinforces this commitment by pledging a \$367M USD investment to nurture one million digital roles by 2026. ⁴⁹

However, despite impressive GenAI and cybersecurity growth, enrollments in critical thinking skills have slightly declined by 2% YoY. This contrast emphasizes the importance of balancing technical skill-building with essential soft skills like critical thinking, resilience, and creativity, which are crucial for comprehensive workforce development.

14	23 Business	11 Data
Global rank	16 Tech	16

Key stats

Coursera learners	810K
Labor force on Coursera	2%
Learning on mobile	32%
Median age	35

Women learners on Coursera	38%
Women enrolled in GenAI courses	23%
Women enrolled in Professional Certificates	28%
Women enrolled in STEM courses	37%

GenAl enrollment	↑ 66%
Critical Thinking enrollmen	t J 2%
Cybersecurity enrollment	↑26%
Professional Certificate enr	ollment ↑22%
Top employer skills	
1. Curiosity	143%
2. Customer Service	141%
 Artificial Intelligence (AI) and Machine Learning (ML) 	12%
4. Talent Management	↓ 10%
5. Resilience	13 %
Top GenAl course	
Google Al Essentials	
Top Professional Certificate	
Google Data Analyti	

Top learner skills

- 1. Machine Learning Algorithms
- 2. Algorithms
- 3. Statistical Machine Learning
- 4. Applied Machine Learning
- 5. Human-Centered Design
- 6. Deep Learning
- 7. Grammar
- 8. Statistical Programming
- 9. Machine Learning Methods
- 10. Interaction Design



dis tacement tools to help you master tough subjects

COUTSETQ Global Skills Report 2025 | Regional skill trends | Asia Pacific

Country spotlight

Vietnam

Vietnam demonstrates remarkable GenAI enrollment growth—up 417% year-over-year, the highest in Asia Pacific. While nearly 96% of Vietnamese businesses embrace AI,50 51% remain susceptible to cybersecurity threats linked to these emerging technologies,⁵¹ reinforcing the urgent need for deeper expertise in AI safety and data protection.

Coursera's recent launch of content in Vietnamese significantly expands access to foundational and advanced tech skills, reaching beyond the current 1.7 million local learners to a broader audience. This expanded access has driven a notable 91% increase in Professional Certificate enrollments, reflecting Vietnam's dedication to fulfilling regional demand for AI and cybersecurity talent.

Although Vietnam's current AI Maturity Index rank is relatively modest at 67, high enrollment growth suggests substantial potential for future advancement in AI capabilities.

33	40 Business	33 Data
Global	25	67
rank	Tech	Al

Key stats

Coursera learners	1.7M
Labor force on Coursera	1%
Learning on mobile	26%
Median age	30

Women learners on Coursera	47%
Women enrolled in GenAI courses	24%
Women enrolled in Professional Certificates	26%
Women enrolled in STEM courses	28%

GenAI enrollment Critical Thinking enrollment Cybersecurity enrollment Professional Certificate enrollment Top employer skills 1. Artificial Intelligence (AI) and Machine Learning (ML)

Enrollment trends

2. Systems Thinking 1 8% 3. Customer Service 1 6% 1 2% Talent Management 5. Self-Awareness **12%**

Top GenAl course Google AI Essentials

Top Professional Certificate

Google Data Analytics Professional Certificate

Top learner skills

- 1. Information Management
- 2. Web Design

1417%

↓18%

↑54%

1 91%

148%

B

- 3. Peer Review
- 4. Grammar
- 5. Compliance Management
- 6. Public Speaking
- 7. Writing
- 8. Interaction Design
- 9. User Experience
- 10. Employee Performance Management

Recommended content



25

coursera

Country spotlight

Kazakhstan

Kazakhstan shows strong momentum in broadbased skill development, with notable gains in GenAI (+383%), cybersecurity (+80%), and critical thinking (+43%) course enrollments year-overyear. The country is a global leader in gender inclusivity, with 56% women learners—among the highest rates—and women accounting for 43% of GenAI enrollments.

Amid rapid digitization, 70% of Kazakhstani firms cite skills shortages as a key barrier, ⁵² yet the nation ranks 51st on the AI Maturity Index—leading Central Asia and closing gaps with advanced economies. The high rate of mobile learning (62%) shows Kazakhstan's inclusive approach to education.

Notably, enrollments have surged in employer-prioritized skills like self-motivation (+93%) and talent management (+76%), reflecting a cultural shift toward proactive professional development and strategic workforce planning.

37	36 Business	49 Data	
Global	24	51	
rank	Tech	Al	

Key stats

Coursera learners	690K
Labor force on Coursera	5%
Learning on mobile	62%
Median age	32

Women learners on Coursera	56%
Women enrolled in GenAI courses	43%
Women enrolled in Professional Certificates	42%
Women enrolled in STEM courses	38%

GenAI enrollment **1** 383% Critical Thinking enrollment **1** 43% Cybersecurity enrollment **1** 80% Professional Certificate enrollment **1** 50% Top employer skills 1. Artificial Intelligence (AI) 1 273% and Machine Learning (ML) 2. Customer Service 135% Self-Motivation 1 93% **1** 76% 4. Talent Management 5. Resilience **1** 74% Top GenAl course V VANDERBERT Generative AI for University Leaders Top Professional Certificate

Google Data Analytics

Professional Certificate

Enrollment trends

Top learner skills

- 1. Organizational Leadership
- 2. Graphic Design
- 3. Strategic Leadership
- 4. Competitive Intelligence
- 5. Leadership and Management
- 6. Grammar

B

- 7. Leadership Development
- 8. Business Planning
- Corporate Strategy
- 10. Business Development

Recommended content



coursera

Global Skills Report 2025 | Regional skill trends | Asia Pacific

Country spotlight

Thailand

Thailand's workforce is decisively pivoting toward digital transformation, with 89% of organizations already using AI and 93% forecasting AI and big data will be essential by 2030.53 Roles for AI and Machine Learning Specialists and Digital Transformation Specialists have grown 41% and 20% year-over-year, respectively.54 Thai Coursera learners show similar momentum. increasing GenAI course enrollments by 232% and Professional Certificates by 43% year-over-year.

The Thai government is driving a future-ready workforce and AI ecosystem. Through initiatives by the National AI Action Plan Committee and the Ministry of Digital Economy and Society,⁵⁵ Thailand is upskilling citizens and positioning itself as a regional AI leader. The MHESI AI Policy,56 Thailand 4.0 strategy,⁵⁷ and Thailand's National AI Strategy (2022–2027) provide a clear roadmap to accelerate AI adoption and economic growth⁵⁸—aligning with the rising demand for creative, analytical, and digital skills seen in Coursera's learner trends.

42	51 Business	48 Data
Global	32	48
rank	Tech	Al

Key stats

Coursera learners	1.1M
Labor force on Coursera	2%
Learning on mobile	46%
Median age	33

Women learners on Coursera	50%
Women enrolled in GenAI courses	26%
Women enrolled in Professional Certificates	25%
Women enrolled in STEM courses	32%

Enrollment trends GenAI enrollment **1** 232% Critical Thinking enrollment 10% Cybersecurity enrollment **19%** Professional Certificate enrollment **1** 43% Top employer skills 1. Artificial Intelligence (AI) 1 210% and Machine Learning (ML) 2. Curiosity 1 35% 3 Customer Service 13% 4. Creative Thinking 12% 5. Talent Management ↓ 9% Top GenAl course Google AI Essentials Top Professional Certificate Google Data Analytics B

Professional Certificate

Top learner skills

- 1. Grammar
- 2. Google Workspace
- 3. Employee Onboarding
- 4. Application Lifecycle Management
- User-Centered Design
- Interaction Design
- User Experience
- 8. Data Ethics
- 9. User Experience Design
- 10. Diversity and Inclusion

Recommended content



Creativity Toolkit I: Changing Perspectives

coursera

Global Skills Report 2025 | Regional skill trends | Asia Pacific

Country spotlight

Indonesia

Indonesia is rapidly advancing its digital transformation, with 83% of businesses anticipating substantial operational shifts by 2030—well above the 60% global average. ⁵⁹ Coursera enrollments reflect this momentum, with critical thinking course enrollments rising 22% and GenAI course enrollments soaring 237% year-over-year. Meanwhile, Professional Certificate enrollments increased by 41%, highlighting the growing role of industryaligned learning.

Indonesia's National AI Strategy (2020–2045) emphasizes key sectors such as health services, bureaucratic reform, education, food security, and smart mobility. Strategic investments in AI and digital skills promise to generate up to 23 million new digital jobs this decade. 60 Additionally, the government's Merdeka Belajar–Kampus Merdeka (MBKM) policy is helping drive the shift toward multidisciplinary curricula. 61

47	65 Business	45 Data
Global rank	47 Tech	43

Key stats

Coursera learners	2M
Labor force on Coursera	1%
Learning on mobile	47%
Median age	30

Women learners on Coursera	49%
Women enrolled in GenAI courses	28%
Women enrolled in Professional Certificates	26%
Women enrolled in STEM courses	33%

Enrollment trends

Ge	enAI enrollment	1 237%
Cr	itical Thinking enrollment	1 22%
Су	bersecurity enrollment	1 39%
Pr	ofessional Certificate enrollment	141%
То	p employer skills	
1.	Customer Service	↑ 53%
2.	Curiosity	↑ 51%
3.	Artificial Intelligence (AI) and Machine Learning (ML)	1 48%
4.	Creative Thinking	1 40%
5.	Self-Motivation	↓ 4%
Top	p GenAl course	
	Google Google AI Essentials	

Google Data Analytics

Professional Certificate

Top learner skills

- 1. Grammar
- Deep Learning
- 3. Applied Machine Learning
- 4. Corporate Accounting
- 5. Machine Learning Algorithms
- 6. Statistical Machine Learning
- 7. Business Process Management
- 8. Data Processing
- 9. Diversity Equity and Inclusion Initiatives
- 10. R Programming

B

Recommended content



coursera

Country spotlight

Malaysia

Malaysia is seeing the rapid adoption of digital technologies: 94% of businesses now operate AI programs, surpassing the global average of 88%. 62 This momentum aligns with national digital transformation initiatives like the Malaysia Digital Economy Blueprint, aiming to make the country a regional leader in technology and innovation. 63

Employers are optimistic: 59% plan to expand their teams in 2025, particularly focusing on technology-related roles in sectors like cybersecurity, fintech, and digital services. 64 Recognizing skill gaps as a primary growth barrier, 35% of employers prioritize candidates with short courses and online certifications—more than double the global average. 65 Coursera data reinforces this trend: Enrollments rose in critical thinking (+38%), GenAl (+183%), and Professional Certificates (+31%) year-over-year, showcasing Malaysia's proactive response to emerging skill demands.

50	48 Business	52 Data	
Global	50	31	
rank	Tech	Al	

Key stats

Coursera learners	900K
Labor force on Coursera	4%
Learning on mobile	37%
Median age	33

Women learners on Coursera	46%
Women enrolled in GenAI courses	31%
Women enrolled in	29%
Professional Certificates	
Women enrolled in STEM courses	36%

Enrollment trends

nAI enrollment	183%
tical Thinking enrollment	1 38%
persecurity enrollment	16%
ofessional Certificate enrollment	↑31%
o employer skills	
Artificial Intelligence (AI) and Machine Learning (ML)	152%
Talent Management	1 28%
Customer Service	↑ 22%
Curiosity	18%
Systems Thinking	1 5%
GenAl course	
Google Google AI Essentials	
	tical Thinking enrollment persecurity enrollment of essional Certificate enrollment of employer skills Artificial Intelligence (AI) and Machine Learning (ML) Talent Management Customer Service Curiosity Systems Thinking GenAl course

Google Data Analytics

Professional Certificate

Top learner skills

- 1. Management Accounting
- 2. Organizational Development
- 3. Talent Management
- 4. Employee Performance Management
- 5. Operational Excellence
- 6. Management Training and Development
- 7. Leadership and Management
- Marketing Psychology
- 9. Compliance Management
- 10. Process Analysis

B

Recommended content



coursera

Country spotlight

The Philippines

A 95% net growth in Data Analyst and Data Scientist roles—over twice the global average—reflects the Philippines' rapidly evolving skills landscape. 66 With 67% of employers highlighting skill gaps and 68% of employees requiring reskilling by 2030, formal credentials and targeted upskilling programs have become essential. 67 Employers plan to redeploy nearly three in 10 workers into new roles following reskilling efforts. 68

Strong Coursera enrollment trends, including significant year-over-year increases in Professional Certificates (+23%), cybersecurity (+53%), and GenAl courses (+383%), underscore Filipino learners' enthusiastic response to these shifting skill demands. Aligning with national goals to train one million AI-skilled workers by 2028, 69 these trends are critical for enhancing competitiveness, as 86% of Filipino knowledge workers already use AI at work—well above global and regional averages. 70

88	78 Business	91 Data
Global	87	60
rank	Tech	Al

Key stats

Coursera learners	2.7M
Labor force on Coursera	3%
Learning on mobile	45%
Median age	32

Women learners on Coursera	51 %
Women enrolled in GenAI courses	37%
Women enrolled in	41%
Professional Certificates	
Women enrolled in STEM courses	35%

Enrollment trends GenAI enrollment **1** 383% Critical Thinking enrollment **10%** Cybersecurity enrollment **↑** 53% Professional Certificate enrollment **1** 23% Top employer skills 1. Artificial Intelligence (AI) 1 307% and Machine Learning (ML) 2. Curiosity **1** 74% 3. Customer Service 12% 4. Systems Thinking ↓ 3% 5. Talent Management ↓ 3% Top GenAl course Google AI Essentials Top Professional Certificate Google Data Analytics B Professional Certificate

Top learner skills

- 1. Software Development Life Cycle
- 2. Digital Content
- 3. IT Infrastructure
- 4. Campaign Management
- 5. Application Lifecycle Management
- 6. Content Marketing
- 7. Process Analysis
- 8. System Software
- 9. Social Media Strategy
- 10. Google Workspace

Recommended content



COURSERG Global

Country spotlight

India

India now leads the world in GenAl learner adoption, with over 1.3 million enrollments in 2024—the highest globally. Overall, Coursera learners in India surged to 28.4 million, now surpassing the total number of learners across all of Europe. However, significant skill gaps persist, with demand for AI, ML, and data analytics talent projected to exceed one million roles by 2026.71 Despite 96% of Indian organizations already running AI programs, key roles like Machine Learning Engineers and Data Scientists face talent shortages of up to 73%.72

While overall interest in GenAI courses rose 107% year-over-year, women represent only 30% of GenAI learners, compared to 40% across all Coursera enrollments. Addressing this gender imbalance is crucial, as confidence barriers, limited role models, and uncertainty about practical applications hinder women's participation in India's economy.73

89	90 Business	88 Data
Global rank	86 Tech	46

Key stats

Coursera learners	28.4M
Labor force on Coursera	3%
Learning on mobile	52%
Median age	31

Women learners on Coursera	40%
Women enrolled in GenAI courses	30%
Women enrolled in Professional Certificates	26%
Women enrolled in STEM courses	32%

Enrollment trends GenAI enrollment

Critical Thinking enrollment **1** 45% Cybersecurity enrollment **1**6% Professional Certificate enrollment **1** 23% Top employer skills

1. Artificial Intelligence (AI)

- and Machine Learning (ML) 2. Customer Service 1 41%
- 3. Curiosity **1** 32% 4. Self-Awareness **1**%
- 5. Talent Management **11%**

@DeepLearning.Al Generative Al for Everyone

Top Professional Certificate

Top GenAl course



Top learner skills

1. DevOps Tools

107%

1 84%

- 2. Application Lifecycle Management
- 3. Operational Excellence
- Web Applications
- 5. Front-End Web Development
- Web Development
- Back-End Web Development
- Web Design
- 9. Database Theory
- 10. Containerization

NSQF-aligned content

Google	Google Data Analytics Professional Certificate	B
Google	Google Project Management: Professional Certificate	B
IBM	IBM Cybersecurity Analyst Professional Certificate	

IBM Data Engineering IBM Professional Certificate







Europe

27.1M

39%

Coursera learners Learning on mobile

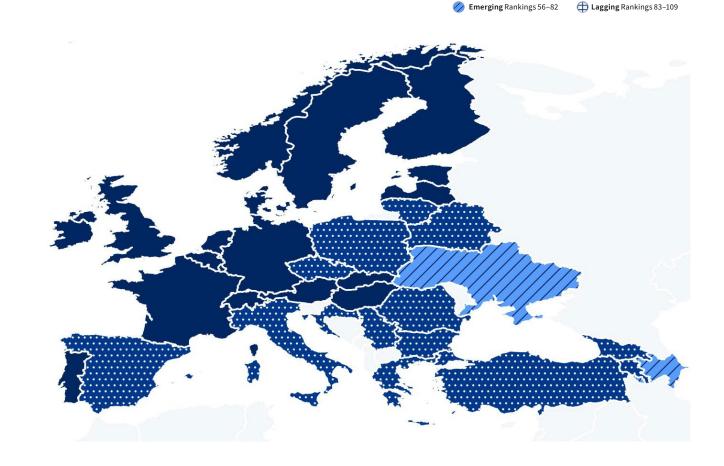
36 Median age **116**%

GenAI enrollment YoY

66

Micro-credentials break down barriers to learning, making high-quality skills development accessible to everyone.





Cutting-edge Rankings 1-28

Competitive Rankings 29-55

03

03

04

Europe

Enrollment trends

Europe boasts 19 of the world's top 28 countries in Coursera's 2025 global skill rankings, led by established innovation hubs like Switzerland (#1 globally). These countries rank as "cutting-edge," demonstrating the highest levels of skill proficiency across business, technology, and data science, positioning them as global leaders in skill readiness and innovation.

The region is also home to more than half of the top 20 countries in the AI Maturity Index. After last year's decline, ⁷⁶ cybersecurity course enrollments grew by 20%, addressing Europe's persistent shortage of 300,000 cybersecurity professionals with fervor. ⁷⁷

The recent enactment of the EU AI Act, mandating AI literacy training across public and private sectors, further accelerates the urgency for comprehensive workforce upskilling. This aligns closely with learner demand, as demonstrated by a robust 116% year-over-year increase in GenAI course enrollments.

Moreover, 71% of Europe's entry-level employees seek employer-supported GenAl training—higher than the global average of 69%—highlighting growing awareness and demand for skills critical to navigating Al-driven workplaces.⁷⁹

Countries such as Germany illustrate targeted opportunities for improvement: Despite overall strong performance, only 25% of German GenAI learners are women, reflecting broader gender disparities in Europe's AI workforce. By expanding inclusive, credential-based programs in cybersecurity and GenAI, European enterprises, educational institutions, and governments can bridge critical skill gaps, support equitable workforce participation, and sustain long-term economic growth.

Women learners on Coursera	46%
Women enrolled in GenAI courses	29%
Women enrolled in Professional Certificates	24%
Women enrolled in STEM courses	35%

Regional enrollment trends

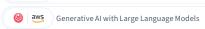
GenAI enrollment	116%
Critical Thinking enrollment	14%
Cybersecurity enrollment	1 20%
Professional Certificate enrollment	↑ 34%

Recommended content

rop derivit courses	Гор	GenAl	courses
---------------------	-----	-------	---------

⊗DeepLearning.Al	Generative AI for Everyone

Google AI Essentials



Prompt Engineering for ChatGPT

Google Cloud Introduction to Generative AI

Top Professional Certificate

Google	Google Project Management: Professional Certificate	B
Google	Google Data Analytics Professional Certificate	
Google	Google Cybersecurity Professional Certificate	
Google	Google Digital Marketing & E-commerce Professional Certificate	
	IRM Data Caianas	

Professional Certificate

coursera

01 02 **03** 04

Europe

Regional skill rankings

Regional rank	Global rank	Country	Business	Technology	Data science	Al Maturity Index
1	1	Switzerland	100%	99%	100%	3
2	2	Netherlands	99%	96%	99%	7
3	3	Sweden	97%	97%	98%	8
4	5	Finland	95%	98%	97%	5
5	6	Denmark	96%	91%	95%	2
6	7	Norway	94%	94%	94%	9
7	8	Luxembourg	94%	94%	92%	6
8	9	Germany	93%	93%	94%	14
9	10	Austria	88%	89%	87%	15
10	16	Ireland	91%	85%	82%	19
11	19	Belgium	83%	76%	83%	24
12	20	Estonia	78%	95%	73%	11
13	21	France	82%	69%	88%	23
14	22	United Kingdom	86%	75%	81%	13
15	24	Latvia	81%	83%	67%	30
16	25	Portugal	79%	72%	80%	25
17	26	Slovakia	70%	81%	76%	34

Regional rank	Global rank	Country	Business	Technology	Data science	Al Maturity Index
18	28	Hungary	77%	77%	69%	44
19	29	Lithuania	72%	82%	79%	26
20	30	Czech Republic	74%	68%	77%	27
21	31	Italy	73%	67%	75%	29
22	32	Croatia	66%	73%	72%	38
23	34	Poland	63%	71%	74%	36
24	35	Spain	69%	65%	70%	28
25	36	Greece	71%	56%	68%	35
26	41	Serbia	52%	66%	63%	47
27	43	Belarus	44%	70%	65%	71
28	44	Bulgaria	59%	61%	58%	42
29	46	Armenia	43%	63%	61%	64
30	52	Romania	48%	54%	51%	40
31	53	Georgia	50%	57%	50%	57
32	55	Turkey	45%	60%	49%	50
33	68	Azerbaijan	56%	32%	35%	70
34	70	Ukraine	42%	44%	22%	58

COUITSETCI Global Skills Report 2025 | Regional skill trends | Europe

Top 20 AI innovator

Switzerland

Switzerland retains its #1 global skill ranking, leading in both the business and data science domains, and ranking #2 in technology. Ranked #3 in the AI Maturity Index and with 96% of its businesses anticipating AI-driven transformation—surpassing the global average— Switzerland is positioned to lead the digital economy.80 Learner trends reflect this growth: Critical thinking enrollment, Europe's highest, has surged 79%, while GenAI enrollments have risen 127% and Professional Certificate enrollments 46% year-over-year.

Despite these gains, two-thirds of Swiss organizations still see skill gaps as a significant barrier to business transformation, higher than the global average.81 With 79% of leaders saying employees urgently require new Al competencies,82 and 74% prioritizing Al expertise over experience in hiring, Switzerland demonstrates its commitment to cultivating future-ready talent.83

1	1 Business	1 Data	
Global	2	3	
rank	Tech	Al	

Key stats

Coursera learners	500K
Labor force on Coursera	9%
Learning on mobile	34%
Median age	38

Women learners on Coursera	43%
Women enrolled in GenAI courses	28%
Women enrolled in Professional Certificates	22%
Women enrolled in STEM courses	35%


Enrollment trends

Ge	enAI enrollment	127%
Cr	itical Thinking enrollment	1 79%
Су	bersecurity enrollment	19%
Pr	ofessional Certificate enrollment	1 46%
Тс	p employer skills	
1.	Customer Service	117%
2.	Artificial Intelligence (AI) and Machine Learning (ML)	1 87%
3.	Creative Thinking	149%
4.	Talent Management	15%
5.	Self-Motivation	↓ 27%
То	p GenAl course	
	Google Google AI Essentials	

Top learner skills

- 1. Enterprise Risk Management (ERM)
- 2. Capital Markets
- Competitive Intelligence
- 4. Financial Systems
- 5. Corporate Finance
- 6. Financial Market
- Business Relationship Management
- Corporate Strategy
- 9. Organizational Leadership
- 10. Process Management

Recommended content



approach to motivation, development & wellness

Google Project Management: B Professional Certificate

coursera Global Skills Report 2025 | Regional skill trends | Europe

Germany

03

With 92% of German businesses actively running AI programs—above the global average of 88%—and 93% anticipating AI and digital transformation as critical to their operations, German organizations clearly recognize the necessity of embracing new technologies.84 Yet only 28% of workers feel their employers invest sufficiently in their skill development—the lowest rate in Europe—highlighting a critical gap between ambition and action.85

This shortfall is particularly evident in AI, where women constitute just 25% of GenAI learners on Coursera. This gender imbalance further deepens existing talent shortages, costing Germany \$339 billion (1.3% of GDP) annually in lost output from unfilled vacancies.86 With 60% of employees projected to require reskilling by 2030, inclusive upskilling initiatives remain essential to ensuring economic resilience.87

9	9 Business	8 Data
Global	9	14
rank	Tech	Al

Key stats

Coursera learners	2.3M
Labor force on Coursera	3%
Learning on mobile	39%
Median age	35

Women learners on Coursera	40%
Women enrolled in GenAI courses	25%
Women enrolled in Professional Certificates	20%
Women enrolled in STEM courses	30%

Enrollment trends

GenAl enrollment ↑ 96%		
Critical Thinking enrollment	12%	
Cybersecurity enrollment		
Professional Certificate enrollment	↑ 36%	
Top employer skills		
Customer Service	1 78%	
2. Curiosity	141%	
 Artificial Intelligence (AI) and Machine Learning (ML) 	1 39%	
4. Creative Thinking	129%	
5. Systems Thinking	₩ 6%	
Top GenAl course		
Google Google AI Essentials		
Top Professional Certificate		
Google Project Management: Professional Certificate		

Top learner skills

- 1. Corporate Accounting
- 2. Management Accounting
- 3. Data Architecture
- 4. Infrastructure Architecture
- 5. Business Process Improvement
- 6. DevOps Tools
- 7. DevOps
- 8. Software Engineering
- 9. Continuous Integration and Continuous Delivery (CI/CD)

Managarial Assaupting, Tools for Facilitating

10. Continuous Deployment

Recommended content

I ILLINOIS	and Guiding Business Decisions
UCI University of California, Irvine	Data Warehousing and Business Intelligence
Google Cloud	Google Cloud Fundamentals: Core Infrastructure
(packt)	Process Improvement and Problem Solving
D©LL Technologies	Dell Technologies Customer

Global Skills Report 2025 | Regional skill trends | Europe



France

France anticipates around one million net new jobs by 2030, propelled by rapid growth in AI, cybersecurity, data science, and business development roles. 88 Amid economic uncertainty—especially challenging for startups—25% of French companies still plan to hire in AI and cybersecurity, and nearly half intend to maintain current workforce levels. 89 This signals resilient employer optimism toward innovation-driven sectors.

Yet, significant reskilling remains imperative: 62% of employees will need new skills to adapt to evolving industry demands. 90 Coursera enrollment trends reflect increasing learner interest in cybersecurity (+25% year-over-year) and Professional Certificates (+33% year-over-year), aligning with national priorities in digital security and talent development.

21	21 Business	14 Data	
Global	35	23	
rank	Tech	Al	

Key stats

Coursera learners	2.1M
Labor force on Coursera	4%
Learning on mobile	37%
Median age	36

Women learners on Coursera	43%	
Women enrolled in GenAI courses	26%	
Women enrolled in Professional Certificates	20%	
Women enrolled in STEM courses	37%	

GenAI enrollment **119%** Critical Thinking enrollment **10%** Cybersecurity enrollment **1** 25% Professional Certificate enrollment **1** 33% Top employer skills 1. Customer Service **1** 82% 2. Artificial Intelligence (AI) 1 65% and Machine Learning (ML) 3. Creative Thinking 17% 4. Curiosity 1 4% 5. Talent Management **11%** Top GenAl course

Google AI Essentials

Google Data Analytics

Professional Certificate

B

Top Professional Certificate

Enrollment trends



United Kingdom

Demand for advanced digital skills continues to rise sharply across the UK, with roles for Big Data Specialists increasing by 319% and AI and Machine Learning Specialists growing 151% in just the past year. 91 Employers are preparing for this future: 85% expect their organizations to become fully AI-driven by 2028, and 75% foresee GenAI significantly reshaping work over the next five years. 92

Coursera learners are actively pursuing these in-demand competencies, with Professional Certificate enrollments rising by 41% year-overyear, and strong interest in critical thinking courses (+26%). However, cybersecurity skills—critical for protecting a digital economy—have experienced slower growth (+6%), pointing to a need for increased attention in this domain.

To sustain the UK's global leadership, continued focus on technological literacy, robust cybersecurity training, and responsible data governance are essential.

22	16 Business	22 Data
Global rank	28 Tech	13

Key stats

Coursera learners	4.3M
Labor force on Coursera	8%
Learning on mobile	41%
Median age	36

48%	
28%	
24%	
34%	
	28%

Enrollment trends GenAl enrollment

GenAI enrollment ↑ 118%

Critical Thinking enrollment ↑ 26%

Cybersecurity enrollment ↑ 6%

Professional Certificate enrollment ↑ 41%

Top employer skills

- Artificial Intelligence (AI)
 and Machine Learning (ML)
- 4. Creative Thinking ↑8%

Top GenAl course

Google AI Essentials

Top Professional Certificate

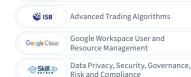
Google Data Analytics Professional Certificate

Top learner skills

- 1. Capital Markets
- 2. Securities (Finance)
- 3. Financial Systems
- 4. Financial Market
- 5. Google Workspace
- 6. Financial Services
- 7. Corporate Finance
- 8. Data Governance
- 9. Regulatory Compliance
- 10. Governance

1 99%

Recommended content



Economics of Money and Banking

Generative AI: Foundation
Models and Platforms

COUI'SEI'O Global Skills Report 2025 | Regional skill trends | Europe

Country spotlight

Spain

More than half of Spain's workforce will require reskilling by 2030, with 31% gaining new skills in their current roles and 21% transitioning to new positions. ⁹³ Coursera enrollments reflect these shifts, with notable increases in critical thinking (+21%), cybersecurity (+82%), and GenAI (+141%) course enrollments year-over-year.

Spain's employment continues to grow, with a 2.2% increase in total employment in 2024. 94 Yet, 66% of Spanish businesses still cite skill gaps as a major obstacle to further economic growth. 95 Given that 91% of companies identify AI and big data as critical future capabilities, 96 building expertise in emerging technologies—including cybersecurity and AI—is essential to sustaining momentum and ensuring Spain remains competitive.

35	35 Business	34 Data
Global	39	28
rank	Tech	Al

Key stats

Coursera learners	2.5M
Labor force on Coursera	6%
Learning on mobile	38%
Median age	39

Women learners on Coursera	49%	
Women enrolled in GenAI courses	29%	
Women enrolled in Professional Certificates	24%	
Women enrolled in STEM courses	35%	

Enrollment trends

Ge	enAI enrollment	141%
Cr	itical Thinking enrollment	1 21%
Су	bersecurity enrollment	↑82%
Pr	ofessional Certificate enrollment	↑ 35%
То	p employer skills	
1. 2.	Customer Service Artificial Intelligence (AI) and Machine Learning (ML)	116% 195%
3.	Curiosity	↑ 64%
4.	Creative Thinking	1 37%
5.	Systems Thinking	13%
Top	o GenAl course	
	Google AI Essentials	
Top	o Professional Certificate	
	Google Cybersecurity Professional Certificate	P

Top learner skills

- 1. Market Intelligence
- 2. Brand Marketing
- 3. Experience Design
- 5. Experience bes
- Interaction Design
 Financial Services
- 6. Investments
- 7. Statistical Programming
- 8. Database Systems
- 9. Talent Management
- 10. Financial Planning

Recommended content



Turkey

Employers in Turkey foresee 44% of job skills being disrupted by 2030—higher than the global average (39%)—with AI, big data, and cybersecurity topping the priority list for 92% of companies. 97 Meeting this demand, 78% plan to hire AI-skilled talent, significantly above global averages.98 While automation could displace 7.6 million positions, Turkey's economy could add up to 8.9 million new tech jobs.99

Coursera learners are proactively responding: GenAI course enrollments doubled year-overyear, though women represent just 29% of these enrollments. Given women's already low workforce participation rate (35% in 2022), targeted interventions are vital to ensure that the digital transition narrows rather than widens the gender gap. 100 Furthermore, a slight decline in cybersecurity enrollments (-3%) signals a need to increase investments in digital security skills, especially as 74% of employers identify cybersecurity as critical for Turkey's digital future.

55	61 Business	57 Data
Global	45	50
rank	Tech	Al

Key stats

Coursera learners	1.6M
Labor force on Coursera	2%
Learning on mobile	39%
Median age	33

Women learners on Coursera	43%
Women enrolled in GenAI courses	29%
Women enrolled in Professional Certificates	26%
Women enrolled in STEM courses	35%

Enrollment trends

GenAl enrollment	100%
Critical Thinking enrollment	J 9%
Cybersecurity enrollment	↓ 3%
Professional Certificate enrollment	1 25%
Top employer skills	
Customer Service	1 42%
2. Curiosity	↑ 35%
 Artificial Intelligence (AI) and Machine Learning (ML) 	1 33%
4. Talent Management	10%
5. Self-Awareness	13%
Top GenAl course	
Google Google AI Essentials	
Top Professional Certificate	
Google Project Management: Professional Certificate	

Top learner skills

- 1. Grammar
- 2. Competitive Intelligence
- 3. Public Speaking
- Design Software
- 5. Business Relationship Management
- Statistical Machine Learning
- Verbal Communication Skills
- Organizational Development
- 9. Statistical Programming
- 10. Machine Learning Algorithms

Recommended content



coursera

1 02 **03**

Latin America and the Caribbean

27.8м

48%

Coursera learners

Learning on mobile

35

425%

Median age

GenAI enrollment YoY



The Coursera integration equips students to tackle current and future global challenges. We're developing a curriculum that meets today's market demands and anticipates future trends to ensure our graduates remain competitive and innovative.



Jorge Bossio

Director of Digital Learning and Educational Innovation, Universidad Peruana de Ciencias Aplicadas



coursera

Global Skills Report 2025 | Regional skill trends | Latin America and the Caribbean

Latin America and the Caribbean

Enrollment trends

Latin America and the Caribbean (LATAM) is a rapidly advancing digital ecosystem, powered by learner demand for job readiness balanced with rigorous academic standards. Leading this transformation, Brazil stands out regionally, with 95% of employers ready to offer higher salaries to candidates holding credit-bearing or GenAI micro-credentials. ¹⁰¹ Similarly, Mexico sees 94% of employers prioritizing candidates with these credentials, reflecting the region's clear shift toward agile, career-aligned education. ¹⁰²

Despite a shortfall of 1.3 million cybersecurity professionals, ¹⁰³ the region prioritizes digital safety, with cybersecurity course enrollments soaring by 106%—up dramatically from the modest 1% year-over-year increase observed during the *Global Skills Report 2024* review period. ¹⁰⁴ Concurrently, GenAl course enrollments have exploded, rising 425% year-over-year, reinforcing the region's enthusiasm for digital skills.

A growing proportion of Coursera's 27.8 million learners here shows strong interest in microcredentials, with 34% already holding at least one, frequently citing accelerated role readiness and enhanced confidence. ¹⁰⁵ This burgeoning interest creates fresh opportunities for higher education institutions to offer credentials that both meet employer demands and count toward degree pathways, bridging the gap between academia and industry.

With healthy AI investments, increasing cybersecurity awareness, and inclusive microcredential initiatives, LATAM is strategically positioned to accelerate economic mobility and sustained, tech-driven growth.

Women learners on Coursera	49%
Women enrolled in GenAI courses	31%
Women enrolled in Professional Certificates	18%
Women enrolled in STEM courses	33%

Regional enrollment trends

GenAl enrollment	1425%
Critical Thinking enrollment	194%
Cybersecurity enrollment	106%
Professional Certificate enrollment	↑ 33%

Recommended content

IBM	Generative AI: Prompt Engineering Basics
⊗ Deeptearning.Al	Generative AI for Everyone
IBM	Introduction to Artificial Intelligence (AI)

Google AI Essentials

Google Cloud Introduction to Generative Al

Top Professional Certificate

Google	Google Data Analytics Professional Certificate	B
Google	Google Project Management: Professional Certificate	
Google	Google Digital Marketing & E-commerce Professional Certificate	
Google	Google Cybersecurity Professional Certificate	B
Google	Google UX Design	

01 02 **03** 04

Latin America and the Caribbean

Regional skill rankings

Regional rank	Global rank	Country	Business	Technology	Data science	Al Maturity Index
1	45	Peru	51%	59%	66%	66
2	49	Uruguay	49%	61%	61%	49
3	57	Chile				
			39%	50%	55%	39
4	58	Puerto Rico	61%	46%	33%	75
5	59	Trinidad and Tobago	58%	36%	38%	76
6	61	Jamaica	53%	43%	43%	83
7	62	Brazil	39%	49%	47%	59
8	63	Paraguay	28%	53%	41%	87
9	64	Dominican Republic	37%	47%	45%	73
10	66	Bolivia	34%	50%	48%	96
11	72	Argentina	35%	35%	44%	69
12	77	Costa Rica	30%	34%	39%	52
13	78	Venezuela	20%	39%	30%	106
14	79	Mexico	26%	28%	36%	54
15	80	Panama	25%	29%	34%	65
16	82	Ecuador	19%	28%	32%	77
17	85	Colombia	23%	26%	28%	63
18	97	Honduras	11%	18%	5%	102
19	100	El Salvador	14%	10%	10%	90
20	102	Guatemala	10%	7%	8%	89

Peru

Peru's digital transformation is rapidly accelerating across finance, government, trade, IT, education, health care, and real estate—where over half of the workforce uses AI.¹⁰⁶ To sustain momentum, Peru has launched ambitious digitization efforts, earning a "very high" ranking from the UN E-Government Development Index for its centralized digital revenue system and GovTech initiatives. 107

Peru's transformation mirrors Coursera learner enrollment trends: GenAI spiked 243% year-overyear, cybersecurity rose 33%, and Professional Certificates grew 33%. The government sees digital skill-building—especially in finance, health care, and education—as key to boosting productivity and reducing informality in the economy.

Further investments in connectivity, infrastructure, and targeted skills training can help Peru capture the productivity and innovation potential of AI and digital technologies.

45	54 Business	38 Data
Global	46	66
rank	Tech	AI

Key stats

Coursera learners	1.7M
Labor force on Coursera	7%
Learning on mobile	37%
Median age	33

Women learners on Coursera	44%	
Women enrolled in GenAI courses	28%	
Women enrolled in Professional Certificates	13%	
Women enrolled in STEM courses	32%	

Enrollment trends

Ge	nAI enrollment	1 243%
Cr	itical Thinking enrollment	18%
Су	bersecurity enrollment	↑ 33%
Pr	ofessional Certificate enrollment	1 33%
То	p employer skills	
1.	Artificial Intelligence (AI) and Machine Learning (ML)	119%
2.	Systems Thinking	15%
3.	Customer Service	14%
4.	Creative Thinking	1 5%
5.	Curiosity	14%
Тор	o GenAl course	
	Google AI Essentials	

Google Marketing Digital e E-Commerce

Top learner skills

- 1. Market Intelligence
- 2. Brand Marketing
- 3. Business Development
- 4. Target Market
- 5. Management Accounting
- 6. Marketing Planning
- Competitive Intelligence
- 8. Design and Product
- 9. Operations Management
- 10. Business Planning

Recommended content





Chile

Chile leads Latin America and the Caribbean in GenAl adoption, 108 driven by the recently updated National AI Policy, which promotes ethical AI use and workforce development. 109 Proving this commitment, Chile ranks highest in the region on Coursera's AI Maturity Index. Yet despite this, Chile's growth remains slow—averaging only around 2% GDP annually—indicating that the country has yet to fully realize its economic potential.¹¹⁰

Chilean learners actively pursue digital skills, with Coursera enrollments surging: GenAI courses increased 334% year-over-year, cybersecurity enrollments rose 119%, and Professional Certificates grew by 32%. Notably, 44% of Chile's labor force engages on Coursera—the highest rate in the region—demonstrating strong commitment to upskilling. However, overcoming gender gaps remains essential: Women represent just 30% of STEM enrollments, highlighting the need for equitable access to digital opportunities.

57	67 Business	50 Data
Global	55	39
rank	Tech	Al

Key stats

Coursera learners	1.8M
Labor force on Coursera	44%
Learning on mobile	44%
Median age	36

Women learners on Coursera	49%
Women enrolled in GenAI courses	22%
Women enrolled in Professional Certificates	13%
Women enrolled in STEM courses	30%

Enrollment trends

GenAI enrollment **1** 334% Critical Thinking enrollment **↑** 54% Cybersecurity enrollment 119% Professional Certificate enrollment **1** 32% Top employer skills 1. Artificial Intelligence (AI) 1 246% and Machine Learning (ML) 2. Customer Service 147%

3. Curiosity **1** 81% 4. Systems Thinking 11%

5. Talent Management **J** 3%

Google AI Essentials

Top GenAl course

Google Data Analytics Professional Certificate

Top Professional Certificate


Top learner skills

- 1. Management Accounting
- 2. Talent Management
- 3. Brand Marketing
- Business Development
- Market Intelligence
- Corporate Finance
- 7. Diversity Equity and Inclusion Initiatives
- 8. Grammar

B

- 9. Target Market
- 10. Data Integration

Recommended content





Brazil

Brazil ranks second in Latin America for Al readiness, ¹¹¹ backed by the region's highest level of Al research, patent activity, and a thriving ecosystem of innovative startups. ¹¹² Nearly all (96%) organizations are already implementing Al programs, well above the global average. ¹¹³ Brazil's forward-thinking approach is further evidenced by recent legislative efforts to establish a national regulatory framework for Al systems. ¹¹⁴

Brazilian learners on Coursera reinforce this national trend, with cybersecurity course enrollments rising 111% and GenAI enrollments up 242% year-over-year. Nearly 90% of Brazilian companies anticipate major upskilling efforts over the next five years, pointing to an urgent priority: developing inclusive and accessible pathways for AI, tech, and digital skill acquisition. With women representing just 25% of GenAI learners, fostering equitable access to emerging skills remains essential to fully capitalize on Brazil's promising digital transformation.

62	68 Business	59 Data
Global	57	59
rank	Tech	Al

Key stats

Coursera learners	6.5M
Labor force on Coursera	4%
Learning on mobile	46%
Median age	36

Women learners on Coursera	46%
Women enrolled in GenAI courses	25%
Women enrolled in Professional Certificates	18%
Women enrolled in STEM courses	32%

Enrollment trends

GenAI enrollment	1 242%
Critical Thinking enrollment	1 26%
Cybersecurity enrollment	111%
Professional Certificate enrollment	1 29%
Top employer skills	
Artificial Intelligence (AI) and Machine Learning (ML)	199%
2. Customer Service	191%
3. Creative Thinking	↑ 35%
4. Systems Thinking	1 32%
5. Self-Motivation	↑ 6%
Top GenAl course	
Google AI Essentials	
Top Professional Certificate	
	_
Google Data Analytics Professional Certificate	(5

Top learner skills

- 1. Market Intelligence
- 2. Software Design
- 3. Design and Product
- 4. Object-Oriented Design
- 5. System Software
- 6. Management Training and Development
- 7. User Experience
- 8. Performance Measurement
- 9. Interaction Design
- 10. Information Management

Recommended content



©DeeplearningAl Structuring Machine Learning Projects

Mexico

Mexico faces mounting demand for tech skills, with roles like Data Analysts and Data Scientists growing at 47% annually. On Coursera, Mexican learners are proactively upsklling: Course enrollments for GenAl soared 356%, cybersecurity rose 94%, and critical thinking grew 59% year-over-year. These trends match national priorities, particularly cybersecurity, as Mexico faced over half of Latin America's cyber threats in early 2024—underscoring the need for robust digital resilience. 117

Significantly, women comprise 50% of Mexico's learners on Coursera, showcasing promising potential for inclusive entry into high-demand tech careers. With 83% of companies actively reskilling staff for AI roles and strong public support for funded upskilling initiatives, Mexico is well-positioned to strengthen its innovation ecosystem, bridging talent gaps to secure its digital future. 118

79	82 Business	71 Data
Global	79	54
rank	Tech	Al

Key stats

Coursera learners	7.3M
Labor force on Coursera	7%
Learning on mobile	48%
Median age	35

Women learners on Coursera	50%
Women enrolled in GenAI courses	29%
Women enrolled in Professional Certificates	17%
Women enrolled in STEM courses	34%

Enrollment trends GenAI enrollment **1** 356% Critical Thinking enrollment **1** 59% Cybersecurity enrollment **194%** Professional Certificate enrollment **1** 40% Top employer skills 1. Artificial Intelligence (AI) 1 338% and Machine Learning (ML) 2. Customer Service 129% 3. Creative Thinking **1** 32% 4. Self-Awareness 1 9% 5. Talent Management - stable Top GenAl course Google AI Essentials Top Professional Certificate Google Project Management: B Professional Certificate

Top learner skills

- 1. Brand Marketing
- 2. Market Intelligence
- 3. Process Improvement
- 5. Flocess illiproveille
- 4. Talent Management
- 5. Accounting
- 6. Business Process Improvement
- 7. Target Market
- 8. Operations Management
- 9. Financial Statements
- 10. Financial Statement Analysis

Recommended content



Intelligence, Machine Learning, & Deep Learning

coursera

Colombia

Colombia is experiencing remarkable digital transformation, with every organization surveyed for the *Future of Jobs Report 2025* now running Al programs—12 percentage points above the global average. 119 Colombian companies prioritize Al adoption, with 82% planning to increase their Al budgets over the next two years—the highest in Latin America—and nearly half shifting resources to Al initiatives. 120

This enthusiasm mirrors skyrocketing Coursera enrollments: GenAI (+1,017% YoY) and critical thinking (+899% YoY) enrollments lead globally among spotlight countries—highlighting Colombia's appetite for skill-building. Cybersecurity enrollments also surged (+201% YoY), strengthening technological resilience. Notably, women account for 36% of GenAI learners, showing meaningful strides toward inclusive growth. 121

85	85 Business	79 Data
Global rank	82 Tech	63

Key stats

Coursera learners	3.8M
Labor force on Coursera	10%
Learning on mobile	45%
Median age	34

Women learners on Coursera	49%	
Women enrolled in GenAI courses	36%	
Women enrolled in Professional Certificates	16%	
Women enrolled in STEM courses	34%	

GenAI enrollment 1,017% Critical Thinking enrollment **1** 899% Cybersecurity enrollment **1** 201% Professional Certificate enrollment **1** 41% Top employer skills 1. Systems Thinking **1** 578% 2. Artificial Intelligence (AI) 1 285% and Machine Learning (ML) 3. Customer Service 1 203% 4. Talent Management 1 80% 5. Curiosity 1 26% Top GenAl course Google AI Essentials

Google Cybersecurity

Professional Certificate

Enrollment trends

Top Professional Certificate

Top learner skills

- 1. Quality Management
- 2. Management Accounting
- 3. Brand Marketing
- 4. Constructive Feedback
- 5. Strategic Decision-Making
- 6. Organizational Change
- 7. Change Management
- 8. Active Listening
- 9. Social Media Content
- 10. Verbal Communication Skills

Recommended content





03

04

The Middle East and North Africa

10.8M

53%

Coursera learners

Learning on mobile

32

128%

Median age

GenAI enrollment YoY



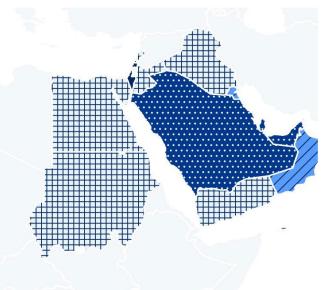
By investing in continuous learning, we're building an agile ADNOC, ready to adapt and thrive in the age of AI.



Sophie Hildebrand Chief Technology Officer, the Abu Dhabi National Oil Company (ADNOC)







02

03

04

The Middle East and North Africa

Enrollment trends

The Middle East and North Africa (MENA) is decisively scaling its digital transformation, powered by extensive investments in AI and technology. Countries like the United Arab Emirates (#38 globally) prioritize AI, big data, and technological literacy, with 87% of UAE employers stressing these skills. ¹²² Saudi Arabia leads substantial AI-driven projects aligned with Vision 2030, investing billions into initiatives such as Project Transcendence and Neom's AI infrastructure. ^{123,124}

Coursera data reflects rapid adoption: GenAI enrollments spiked 344% in the UAE and 165% in Saudi Arabia, signifying a region-wide embrace of digital upskilling. Additionally, over two in five learners in MENA have earned at least one micro-credential—among the highest globally. Such credentials significantly boost learners' confidence, with 94% believing micro-credentials directly enhance job success. 126

Despite these advances, skill gaps persist, cited by 72% of UAE firms and widely recognized across the region. 127 Increasing women's participation remains critical, with representation at 32% in the UAE and 35% in Qatar. By expanding targeted, employer-endorsed micro-credential pathways, MENA can address cybersecurity and AI readiness, and workforce inclusivity—transforming regional economies into competitive markets.

Women learners on Coursera	35%
Women enrolled in GenAI courses	24%
Women enrolled in Professional Certificates	22%
Women enrolled in STEM courses	31%

Regional enrollment trends

GenAI enrollment	128%
Critical Thinking enrollment	J 19%
Cybersecurity enrollment	16%
Professional Certificate enrollment	1 36%

Recommended content

Тор	GenAl	courses

Google	Google Al Essentials
IBM	Introduction to Artificial Intelligence (AI)

Google Clouc	Introduction to Generative AI
--------------	-------------------------------



Top Professional Certificate

Google	Google Data Analytics Professional Certificate	B
Google	Google Project Management: Professional Certificate	B
Google	Google Digital Marketing & E-commerce Professional Certificate	B
Microsoft	Microsoft Power BI Data Analyst	B





01 02 03

The Middle East and North Africa

Regional skill rankings

Regional rank	Global rank	Country	Business	Technology	Data science	Al Maturity Index
1	18	Israel	75%	87%	93%	17
2	38	United Arab Emirates	85%	52%	59%	32
3	40	Qatar	72%	64%	64%	45
4	51	Bahrain	62%	38%	54%	56
5	54	Saudi Arabia	60%	40%	52%	37
6	69	Kuwait	55%	30%	40%	72
7	71	Morocco	31%	39%	26%	80
8	73	Tunisia	17%	37%	46%	68
9	75	Oman	50%	20%	25%	55
10	83	Jordan	36%	12%	29%	62
11	84	Lebanon	32%	16%	24%	74
12	87	Egypt	6%	27%	31%	86
13	103	Iraq	8%	9%	6%	105
14	106	Algeria	1%	6%	13%	93
15	108	Sudan	3%	2%	3%	109
16	109	Yemen	4%	1%	1%	107

United Arab Emirates

The UAE is positioning itself for a tech-driven future, with 87% of employers emphasizing technological literacy, AI, and big data as their top priorities. ¹²⁸ Notably, 13% of UAE's labor force actively trains on Coursera—the highest in the region among spotlight countries—showing widespread enthusiasm for digital upskilling. This aligns with national initiatives like "We the UAE 2031," which targets a sustainable, knowledge-based economy driven by skilled Emirati talent. ¹²⁹

On Coursera, GenAI enrollments surged 344% year-over-year, while Professional Certificate enrollments grew 41%, outpacing regional averages. While 72% of organizations cite skill gaps as a major barrier—above global average—the UAE's workforce development programs like Nafis are exceeding private-sector employment targets. ^{130,131} Enhancing women's participation in emerging technologies—currently 21% of GenAI learners—remains essential for economic transformation.

38	17 Business	46 Data
Global	53	32
rank	Tech	Al

Key stats

Coursera learners	1.3M
Labor force on Coursera	13%
Learning on mobile	41%
Median age	36

Women learners on Coursera	32%
Women enrolled in GenAI courses	21%
Women enrolled in Professional Certificates	23%
Women enrolled in STEM courses	24%

Enrollment trends GenAI enrollment **1** 344% Critical Thinking enrollment **↓** 24% Cybersecurity enrollment **14%** Professional Certificate enrollment **1** 41% Top employer skills 1. Artificial Intelligence (AI) 139% and Machine Learning (ML) 1 96% 2. Customer Service 3. Curiosity ₩8 ₩ 4. Talent Management ₩8% 5. Systems Thinking **11%** Top GenAl course Google AI Essentials Top Professional Certificate Google Project Management: B Professional Certificate

Top learner skills

- 1. Corporate Accounting
- 2. Predictive Analytics
- 3. Emerging Technologies
- 3. Emerging recimologic
- 4. Leadership Development
- 5. Competitive Intelligence
- 6. Team Leadership
- 7. Management Training and Development
- 8. Organizational Leadership
- 9. Training and Development
- Leadership and Management

Recommended content



coursera

Country spotlight

Qatar

Qatar is decisively shifting toward a diversified, knowledge-based economy. With 41% of employees viewing AI as a crucial pathway for skill development, ¹³² and organizations ranking coding as their primary AI use case, ¹³³ Qatar is firmly aligning workforce capabilities with its economic ambitions. On Coursera, this proactive approach is evident: GenAI course enrollments jumped 194% year-over-year, while Professional Certificate enrollments rose 55%, driven by growing demand for high-value digital and analytical skills.

Sustaining this momentum requires targeted workforce development. As Qatar transitions from infrastructure-driven growth to innovation-led productivity, it faces an acute shortage of AI and tech talent—more pronounced than regional peers such as the UAE and Saudi Arabia. 134

Continued emphasis on skills-focused education, inclusive training programs, and private-sector participation is critical, particularly to increase women's representation, which currently stands at just 35% of learners.

40	32 Business	40 Data
Global	40	45
rank	Tech	Al

Key stats

Coursera learners	208.6K
Labor force on Coursera	9%
Learning on mobile	49%
Median age	36

Women learners on Coursera	35%	
Women enrolled in GenAI courses	23%	
Women enrolled in Professional Certificates	16%	
Women enrolled in STEM courses	28%	

Enrollment trends

GenAI enrollment		194%
Critical Thinking en	rollment	144%
Cybersecurity enro	llment	15%
Professional Certifi	cate enrollment	↑ 55%
Top employer skills	i	
Artificial Intelligence and Machine Learning		145%
2. Customer Service		124%
Creative Thinking		1 87%
4. Resilience		146%
5. Talent Management		↑ 76%
Top GenAl course		
Google Google A	I Essentials	
Top Professional Certific	ate	
	roject Management: onal Certificate	

Top learner skills

- 1. Management Training and Development
- 2. Corporate Accounting
- 3. Process Management
- 4. Leadership and Management
- 5. Leadership Development
- 6. Enterprise Risk Management (ERM)
- 7. Environment Health and Safety
- 8. Employee Performance Management
- 9. Business Writing
- 10. Strategic Leadership

Recommended content



Creating a Team Culture of Continuous Learning

coursera

Global Skills Report 2025 | Regional skill trends | The Middle East and North Africa

Saudi Arabia

Saudi Arabia is making bold strides toward Aldriven transformation, aligning closely with the goals of Vision 2030. Through landmark initiatives like the \$100 billion Project Transcendence— partnering with global tech leaders including Alphabet—and major infrastructure investments such as Neom's \$5 billion Al data center, the Kingdom is positioning itself as a regional powerhouse in advanced technology adoption. 136,137

While 73% of Saudi organizations run AI programs—slightly below the global average—82% are committed to large-scale workforce upskilling, underscoring an aggressive push toward innovation.¹³⁸

Coursera data reinforces this ambitious momentum: GenAl course enrollments climbed 165% year-over-year, Professional Certificate enrollments grew 73%, and cybersecurity enrollments rose 61%, reflecting the strategic national focus on building technological literacy, a top priority for 75% of Saudi companies. 139

54	45 Business	53 Data	
Global	66	37	
rank	Tech	Al	

Key stats

Coursera learners	1.5M
Labor force on Coursera	6%
Learning on mobile	55%
Median age	36

Women learners on Coursera	29%
Women enrolled in GenAI courses	25%
Women enrolled in Professional Certificates	24%
Women enrolled in STEM courses	39%

Gen	AI enrollment	165%
Criti	ical Thinking enrollment	49 %
Cyb	ersecurity enrollment	1 61%
Prof	fessional Certificate enrollment	↑ 73%
Тор	employer skills	
	rtificial Intelligence (AI) nd Machine Learning (ML)	140%
2. C	ustomer Service	15%
3. S	ystems Thinking	J 7%
4. T	alent Management	J 19%
5. C	uriosity	↓ 32%
Тор	GenAl course	
	Google AI Essentials	
Тор Р	Professional Certificate	
	Microsoft Power BI Data Analyst	Q

Top learner skills

- 1. Business Planning
- 2. Business Development
- 3. Object-Oriented Design
- 4. Machine Learning Algorithms
- 5. Enterprise Risk Management (ERM)
- o. Enterprise Monanagement (E
- 6. Leadership Development
- 7. Leadership and Management
- 8. Competitive Intelligence
- 9. Data Manipulation
- Organizational Leadership

Recommended content



COUISEIG Global Skills Report 2025 | Regional skill trends | The Middle East and North Africa

Country spotlight

Egypt

Egypt's talent landscape is evolving, with nearly half (48%) of job skills expected to shift by 2030—markedly above the global average. ¹⁴⁰ While 78% of organizations now run Al programs, national policy emphasizes augmenting human labor, using Al to expand job opportunities rather than replace workers. ¹⁴¹

Coursera enrollment data reflects this increasing awareness: GenAl course enrollments rose by 57% year-over-year, indicating proactive reskilling in emerging digital competencies. Yet the overall labor market faces structural challenges, including declining participation rates—especially among young men and educated women—and job creation that lags behind workforce growth. 142

By aligning reskilling programs with highgrowth sectors and increasing women's participation—35% of total learners but 22% in GenAl—Egypt can strengthen its digital resilience.

87	103 Business	76 Data	
Global	81	86	
rank	Tech	Al	

Key stats

Coursera learners	3.3M
Labor force on Coursera	5%
Learning on mobile	61%
Median age	30

Women learners on Coursera	35%
Women enrolled in GenAI courses	22%
Women enrolled in	18%
Professional Certificates	
Women enrolled in STEM courses	22%

Enrollment trends

GenAI enrollment	↑ 57%
Critical Thinking enrollment	- stable
Cybersecurity enrollment	↓ 9%
Professional Certificate enrollment	1 28%
Top employer skills	
Curiosity Customer Service	14% 13%
Creative Thinking	1 8%
Artificial Intelligence (AI) and Machine Learning (ML)	1 2%
5. Talent Management	↓ 6%
Top GenAl course	
Google Google AI Essentials	
Top Professional Certificate	
Google Data Analytics Professional Certificate	

Top learner skills

- 1. Grammar
- 2. Digital Content
- 3. Management Training and Development
- 4. Business Writing
- 5. Marketing Psychology
- 6. Marketing Planning
- 7. Verbal Communication Skills
- 8. Corporate Accounting
- 9. Graphic Design
- 10. Peer Review

Recommended content



coursera

0

04

North America

35.8_M

41%

Coursera learners

Learning on mobile

37

Median age

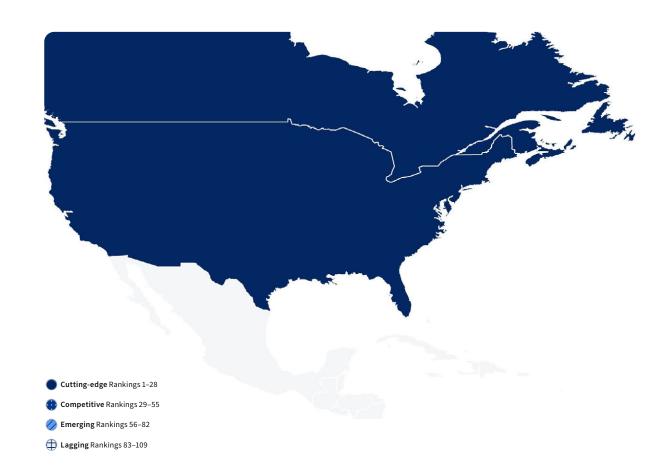
135%

GenAI enrollment YoY



This is not a time when executives can sit back and wait and kind of see how this plays out. I really do believe this is a time when everyone needs to be leaning forward, leaning in and figuring out how this can impact their team and their business.





;

04

North America

Enrollment trends

North America shows significant strides in workforce readiness. Employers across the region are intensely focused on GenAl, data analytics, and short-form, career-aligned credentials. Reflecting this demand, job postings in Al fields have spiked 68% in the United States from 2022 to 2024, ¹⁴³ while Canadian employers now offer an average wage premium of 11% for Alrelated skills. ¹⁴⁴

The US ranks within the top five countries globally in the AI Maturity Index, and Canada features in the top 20—highlighting the region's strategic investment in AI innovation and talent readiness. Coursera data corroborates these trends: GenAI course enrollments have increased substantially, rising 136% year-over-year in Canada and 135% in the US. Moreover, skill-based hiring is widely adopted by 99% of surveyed employers in the region, fostering high confidence in microcredentials and sustained enrollment growth. 145

Women represent more than half (52%) of all learners, though their participation in GenAl courses (33%) signals opportunities for targeted inclusion. North America's ongoing investments in advanced digital skills and its focus on industry-aligned training equip the region for enduring competitiveness in a rapidly evolving global economy.

Women learners on Coursera	52 %
Women enrolled in GenAI courses	33%
Women enrolled in Professional Certificates	29%
Women enrolled in STEM courses	38%

Regional enrollment trends

GenAI enrollment	135%
Critical Thinking enrollment	15%
Cybersecurity enrollment	V 7%
Professional Certificate enrollment	1 37%

Recommended content

Top GenAI	courses
-----------	---------

Google	Google AI Essentials	
⊗ DeepLearning.Al	Generative AI for Everyone	

Google Cloud Introduction to Generative AI





Prompt Engineering for ChatGPT

Top Professional Certificate

Google	Google Data Analytics Professional Certificate	B
Google	Google Cybersecurity Professional Certificate	B
Google	Google Project Management: Professional Certificate	B
Google	Google Digital Marketing & E-commerce Professional Certificate	B





North America

Regional skill rankings

Regional rank	Global rank	Country	Business	Technology	Data science	Al Maturity Index
1	11	Canada	89%	90%	89%	16
2	27	United States	84%	74%	78%	4



Employer demand for skills-based hiring requires educators to prioritize skills-based learning. We must adapt our curricula to prepare students for a job market where desired qualifications are shifting too quickly for traditional education to keep pace.



Professor and Cybersecurity Clinic Program Lead, the University of Texas at Austin

Country spotlight

Top 20 Al innovator

Canada

Canada's workforce is rapidly embracing advanced digital skills to meet growing demand. With 97% of Canadian companies anticipating AI-led transformation in their operations, 146 Coursera enrollments are accelerating in key areas: GenAI enrollment rose by 136% year-overyear, and Professional Certificate enrollment by 40%. Reflecting this trend, roles for AI and machine learning specialists grew 103%, exceeding global averages.147

Women comprise over half (54%) of Canadian learners on Coursera, showing strong participation in digital upskilling. Meanwhile, employers are prioritizing artificial intelligence (+123% year-over-year), customer service (+66%), and curiosity (+25%), emphasizing the need for combining specialized expertise with human skills.

With 14% of its labor force on Coursera, Canada is ready for the future of work.

11	13 Business	13 Data	
Global rank	12 Tech	16	

Key stats

Coursera learners	4.6M
Labor force on Coursera	14%
Learning on mobile	38%
Median age	36

Women learners on Coursera	54 %
Women enrolled in GenAI courses	32%
Women enrolled in	28%
Professional Certificates	
Women enrolled in STEM courses	39%

Enrollment trends

↑ 136% ↑ 18% ↓ 14% ↑ 40%
↓ 14% ↑ 40%
140%
123%
123%
1 66%
1 25%
1 3%
↓ 5%

Top Profession	onal Certificate	
Google	Google Data Analytics Professional Certificate	(

Top learner skills

- 1. Employee Onboarding
- 2. Google Workspace
- 3. Accounting
- 4. IT Infrastructure
- 5. Software Systems
- 6. Diversity Equity and Inclusion Initiatives
- Governance
- 8. Process Management
- 9. Project Controls
- 10. Financial Statement Analysis

Recommended content

University of Minnesoto Driven to Discover	Recruiting, Hiring, and Onboarding Employee
Google Cloud	Google Workspace Security
I ILLINOIS	Accounting Analysis I: Measurement and Disclosure of Assets
University of Pittsburgh	Gender and Sexuality: Diversity and Inclusion in the Workplace
H2O.al University	Data Science and Machine Learning H2O.ai Platforms

coursera

Global Skills Report 2025 | Regional skill trends | North America

United States

In the United States, AI and Machine Learning Specialist roles have expanded by 142% yearover-year, far surpassing global averages. 148

Coursera enrollments in GenAI courses rose 135% year-over-year, and the US ranks #4 globally in Coursera's AI Maturity Index. This aligns with 94% of US firms anticipating significant Al-driven transformations by 2030,149 especially as GenAI's rapid adoption could necessitate up to 12 million career shifts by the decade's end. 150

Women represent 52% of Coursera learners, showing balanced representation in digital training. With strong upskilling pathways, the US workforce is strategically preparing to leverage AI's potential, helping the nation maintain its competitive edge in the global economy.

27	18 Business	25 Data
Global	29	4
rank	Tech	Al

Key stats

Coursera learners	31.3M
Labor force on Coursera	12%
Learning on mobile	42%
Median age	37

Women learners on Coursera	52 %
Women enrolled in GenAI courses	33%
Women enrolled in Professional Certificates	29%
Women enrolled in STEM courses	38%

Enrollment trends

Ge	enAI enrollment	135%
Cr	itical Thinking enrollment	14%
Су	bersecurity enrollment	↓ 6%
Pr	ofessional Certificate enrollment	↑ 36%
То	p employer skills	
1.	Artificial Intelligence (AI) and Machine Learning (ML)	158%
2.	Customer Service	1 76%
3.	Curiosity	↑ 5%
4.	Creative Thinking	J 2%
5.	Talent Management	↓ 5%
То	o GenAl course	
	Google AI Essentials	

Google Data Analytics

Professional Certificate

Top learner skills

- 1. Google Workspace
- 2. Employee Onboarding
- 3. IT Infrastructure
- 4. System Software
- 5. Accounting
- 6. Software Systems
- 7. Computer Systems
- 8. Regulatory Compliance
- 9. Project Management Life Cycle
- 10. Financial Statement Analysis

Recommended content



coursera

Global Skills Report 2025 | Regional skill trends | North America

04

Sub-Saharan Africa

8.3_M

65%

Coursera learners Learning on mobile

35 Median age 134%

GenAI enrollment YoY

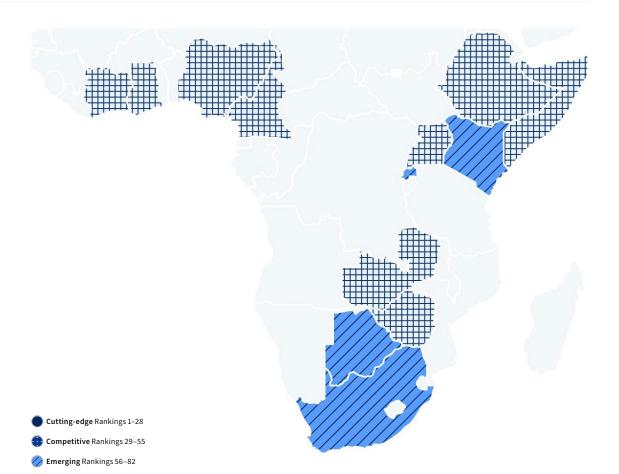


Our nation faces a pivotal moment. This new digital economy presents great opportunities but demands a workforce with skills our traditional education system isn't equipped to provide. We see our human capital as our greatest resource, not the mineral resources underneath us. But harnessing this potential required rethinking our approach to education and skills development.



Kashifu Inuwa Abdullahi

Director General and CEO, National Information Technology Development Agency (NITDA)



Lagging Rankings 83–109

Sub-Saharan Africa

Enrollment trends

Sub-Saharan Africa (SSA) is quickly advancing its digital skills ecosystem, boasting over 8 million Coursera learners—a remarkable 20% year-over-year growth, the fastest globally. High mobile learning adoption (65%) extends educational reach across diverse populations, enabling considerable strides toward inclusive digital transformation.

Countries such as Botswana, with 50% women learners, demonstrate promising gender parity in digital skills development. South Africa, where 93% of organizations actively run AI programs, ¹⁵² is using extensive mobile connectivity and advanced network infrastructure to enhance digital capabilities. ¹⁵³ Meanwhile, Nigeria's young population (70% under age 35) and innovative initiatives like the 3 Million Technical Talent (3MTT) program highlight strategic investments in scalable workforce training. ^{154,155}

Despite challenges—including a persistent gender gap in advanced technology fields—the region shows substantial enrollment growth in critical future skills, particularly GenAI (+134% YoY). By expanding accessible micro-credentials, SSA can foster job-ready talent, stimulate inclusive economic growth, and build a globally competitive digital workforce.

Women learners on Coursera	36%
Women enrolled in GenAI courses	25%
Women enrolled in Professional Certificates	18%
Women enrolled in STEM courses	28%

Regional enrollment trends

GenAI enrollment	134%
Critical Thinking enrollment	↓ 6%
Cybersecurity enrollment	12 %
Professional Certificate enrollment	1 28%

Recommended content

ор	GenAl	courses	

Google	Google AI Essentials
	Company time Al for Francisco
⊗DeepLearning.Al	Generative AI for Everyone

IBM Introduction to Artificial Intelligence (AI)

Google Cloud	Introduction to Generative AI
--------------	-------------------------------



Top Professional Certificate

	Google	Google Data Analytics Professional Certificate	B
	Google	Google Project Management: Professional Certificate	B
(Google	Google Cybersecurity Professional Certificate	B
(Google	Google Digital Marketing & E-commerce Professional Certificate	B







01 02 **03** 04

Sub-Saharan Africa

Regional skill rankings

Regional rank	Global rank	Country	Business	Technology	Data science	Al Maturity Index
1	56	Botswana	65%	31%	42%	85
2	60	Rwanda	47%	45%	37%	84
3	76	Kenya	46%	25%	21%	78
4	81	South Africa	38%	24%	23%	61
5	86	Zimbabwe	22%	23%	18%	104
6	90	Ghana	24%	19%	17%	81
7	91	Nigeria	27%	15%	15%	101
8	92	Cameroon	13%	11%	27%	100
9	93	Zambia	16%	4%	28%	88
10	95	Uganda	21%	13%	11%	98
11	98	Cote d'Ivoire	15%	6%	16%	97
12	101	Ethiopia	7%	17%	14%	108
13	104	Somalia	5%	3%	4%	95

Botswana

Botswana's learner base on Coursera grew 16% year-over-year (from 85K in 2024 to 99K in 2025), with women comprising 50% of learners, reflecting inclusive digital upskilling. Enrollment trends highlight strong workforce interest in emerging fields such as GenAI (+178% YoY), positioning Botswana for future job markets despite ranking low on the AI Maturity Index (#85).

High mobile learning adoption (59%) increases broad access to essential digital skills. Notably, critical thinking enrollments rose 27% year-over-year—the highest increase across Sub-Saharan Africa—underscoring a foundational shift toward versatile cognitive skills. As Botswana continues to invest in digital infrastructure and inclusive growth, targeted skill development could help overcome current skill gaps, supporting accelerated economic growth.

56	39 Business	64 Data	
Global	76	85	
rank	Tech	Al	

Key stats

Coursera learners	99K
Labor force on Coursera	6%
Learning on mobile	59%
Median age	34

Women learners on Coursera	50%
Women enrolled in GenAI courses	28%
Women enrolled in Professional Certificates	26%
Women enrolled in STEM courses	30%

Enrollment trends

Ge	enAl enrollment	178%
Cr	itical Thinking enrollment	1 27%
Су	bersecurity enrollment	₩3%
Pr	ofessional Certificate enrollment	1 27%
Тс	p employer skills	
1.	Artificial Intelligence (AI) and Machine Learning (ML)	154%
2.	Customer Service	17%
3.	Creative Thinking	14%
4.	Curiosity	↓ 6%
5.	Resilience	1 26%
То	p GenAl course	
	Google AI Essentials	
То	Google Al Essentials p Professional Certificate	
	Google Project Management:	C

Professional Certificate

Top learner skills

- 1. Enterprise Risk Management (ERM)
- 2. Business Process Management
- 3. Market Intelligence
- 4. Management Accounting
- 5. Competitive Intelligence
- 6. Business Relationship Management
- 7. Financial Market
- 8. Organizational Leadership
- 9. Leadership Development
- 10. Leadership and Management

Recommended content



South Africa

South Africa is actively advancing toward AI readiness, with 93% of organizations implementing AI programs—above the global average (88%).¹⁵⁶ Employer demand for AI and machine learning skills jumped 212% year-over-year, mirrored by Coursera's GenAI course enrollment growth (+157%).¹⁵⁷ Professional Certificate enrollments rose considerably (+31%), showing rising demand for job-ready credentials and opportunities to expand formal credential pathways.

Notably, 61% of Coursera learners are studying via mobile—among the highest globally—enabled by South Africa's extensive mobile infrastructure, totaling over 140 million smartphone connections. ¹⁵⁸ As the region's leader in 4G and 5G networks, South Africa is ready to drive digital and IoT innovation. ¹⁵⁹

By broadening credential-based training and capitalizing on its high mobile connectivity, the country can greatly enhance digital skills, address critical workforce gaps, and sustain economic competitiveness.

81	69 Business	85 Data	
Global rank	84 Tech	61	

Key stats

Coursera learners	1.5M
Labor force on Coursera	3%
Learning on mobile	61%
Median age	37

Women learners on Coursera	47%
Women enrolled in GenAI courses	31%
Women enrolled in Professional Certificates	23%
Women enrolled in STEM courses	36%

Enrollment trends

Ge	enAI enrollment	157 %
Cr	itical Thinking enrollment	17%
Су	bersecurity enrollment	1 3%
Pr	ofessional Certificate enrollment	↑31%
Тс	op employer skills	
1.	Artificial Intelligence (AI) and Machine Learning (ML)	1212%
2.	Customer Service	↑ 80%
3.	Creative Thinking	↑ 5%
4.	Talent Management	↓3%
5.	Self-Awareness	↓ 7%
То	p GenAl course	
	Google Google AI Essentials	

Google Data Analytics

Professional Certificate

Top learner skills

- 1. Business Process Management
- 2. Process Analysis
- 3. IT Infrastructure
- 4. Google Workspace
- 5. Financial Systems
- 6. Business Modeling
- 7. Campaign Management
- 8. Employee Onboarding
- 9. System Software
- 10. Content Marketing

Recommended content

B



coursera

Country spotlight

Nigeria

Nigeria's young workforce—70% of the population is under 35—positions the nation to meet rapidly increasing demand for tech skills, ¹⁶⁰ with network and cybersecurity expertise alone expected to grow 87% by 2030. ¹⁶¹ Coursera data highlights this momentum, showing GenAl course enrollments rising 98% year-over-year, alongside robust growth in Professional Certificate enrollments (+22%), signaling strong learner interest in careeraligned credentials.

Public initiatives, such as the 3 Million Technical Talent (3MTT) program, aim to equip millions with in-demand capabilities, including software development and data analysis. He with an exceptionally high share of learners studying on mobile devices (73%—the highest among spotlight countries) and 230 million smartphone connections nationwide, Nigeria is uniquely positioned to leverage its emerging talent base to drive innovation, address critical digital gaps, and accelerate economic development.

91	81 Business	94 Data	
Global	94	101	
rank	Tech	Al	

Key stats

Coursera learners	2.7M
Labor force on Coursera	3%
Learning on mobile	73%
Median age	33

Women learners on Coursera	34%
Women enrolled in GenAI courses	26%
Women enrolled in Professional Certificates	19%
Women enrolled in STEM courses	29%

Enrollment trends

Enroument trends	
GenAI enrollment	1 98%
Critical Thinking enrollment	↓ 31%
Cybersecurity enrollment	↓ 21%
Professional Certificate enrollmen	t 122%
Top employer skills	
Artificial Intelligence (AI) and Machine Learning (ML)	109%
2. Curiosity	12%
3. Creative Thinking	J 9%
4. Customer Service	J 12%
5. Self-Motivation	1 25%
Top GenAl course	
Google AI Essentials	
Top Professional Certificate	
Google Data Analytics Professional Certificate	B

Top learner skills

- 1. Digital Content
- 2. Social Media Content
- 3. User-Centered Design
- 4. Content Strategy
- 5. Interaction Design
- 6. User Interface (UI) Design
- 7. User Experience
- 8. User Experience Design
- 9. Social Media Strategy
- 10. Experience Design

Recommended content



Appendix

66

My Coursera journey has improved my skills and knowledge. Each course has provided valuable insights, shaped my perspective on industry trends, and fostered continuous growth.



Afeef Nuqman Bin 'Arash Diploma in IT Cybersecurity, BAC Education Group



Methodology

Coursera's *Global Skills Report* assesses learner skill proficiency, identifies trending global skills, and highlights roles aligned to future workforce needs. The 2025 report covers the top 109 countries, representing over 95% of Coursera's learners, analyzing data from March 2024 through February 2025.

The report integrates key data components:

- 1. Coursera Skills Graph
- Skill proficiency scores and benchmarking by country
- 3. Third-party metrics in our global skills index
- 4. Over-indexing skill trends
- 5. New Al Maturity Index

The Coursera Skills Graph

This graph visualizes relationships among skills, content, and learners.



Assessed by

- Quiz
- Assessment
- · Programming assignment

For the Global Skills Report, we utilize:

- Skill-to-skill: Links broad competencies to granular skills
- Skill-to-content: Matches skills with relevant Coursera content
- Skill-to-learner: Measures skill proficiency through learner assessments using a Glickobased algorithm

Set of skill levels related to the Global Skills Report

This report evaluates learner proficiency across 274 specific skills, grouped into three domains: business, technology, and data science. The table below defines and provides examples of skills referenced throughout this report.

Business Soft skills and those for managing organizations (e.g., Accounting, Communication)	Technology Creation and maintenance of computer systems and software (e.g., Cloud Computing, Cybersecurity)	Data science Capturing and utilizing business data (e.g., Data Visualization, Machine Learning)
Brand Marketing: Promoting a brand effectively to target audiences. Sample skills: Branding Strategies, Advertising	Algorithms: Set of instructions for solving specific computational problems. Sample skills: Sorting, Searching	Advanced Analytics: Complex data analysis techniques to predict future trends. Sample skills: Predictive Modeling, Forecasting
Business Development: Identifying and securing new business opportunities. Sample skills: Sales Growth, Strategic Partnerships	Application Development: Creating software applications tailored to specific user needs. Sample skills: Java, Python	Data Ethics: Ethical considerations in data management and usage. Sample skills: Privacy, Transparency
Business Planning: Structuring goals and strategies for business growth. Sample skills: Business Models, Financial Forecasting	Application Lifecycle Management: Overseeing the entire lifecycle of software applications from design to deployment and maintenance. Sample skills: Agile, Scrum	R Programming: Statistical computing and graphics programming language. Sample skills: Data Visualization, Statistical Analysis

COUITSETQ Global Skills Report 2025 | Appendix

coursera

Business	Technology	Data science
Business Process Management: Analyzing and optimizing organizational processes.	Applied Machine Learning: Practical application of machine learning techniques in real-world scenarios.	Statistical Machine Learning: Using statistical models to enable machines to learn from data.
Sample skills: Workflow Automation, Process Improvement	Sample skills: Predictive Analytics, Recommendation Engines	Sample skills: Regression, Classification
Business Relationship Management: Building and maintaining positive business relationships.	Back-End Web Development: Developing server-side logic and integration for websites.	Statistical Programming: Programming languages and software for statistical analysis.
Sample skills: Client Relations, Stakeholder Engagement	Sample skills: Ruby, SQL	Sample skills: R, SAS
Campaign Management: Planning and executing marketing campaigns.	CI/CD: Continuous integration and continuous deployment in software development.	
Sample skills: Marketing Strategy, Analytics	Sample skills: Jenkins, GitLab	
Capital Markets: Markets for buying and selling equity and debt instruments.	Containerization: Virtualizing application environments for efficiency.	
Sample skills: Stocks, Bonds	Sample skills: Docker, Kubernetes	
Competitive Intelligence: Gathering and analyzing information about competitors.	Database Theory: Principles behind database management systems.	
Sample skills: Market Research, Competitive Analysis	Sample skills: SQL, Normalization	
Compliance Management: Ensuring adherence to laws, regulations, and policies.	Deep Learning: Subset of machine learning using neural networks for complex pattern recognition.	
Sample skills: Regulatory Audits, Policy Implementation	Sample skills: Convolutional Networks, TensorFlow	

Global Skills Report 2025 | Appendix

Business	Technology
Corporate Accounting: Managing financial records and compliance within corporations.	DevOps Tools: Tools designed to streamline software development and operations.
Sample skills: Financial Statements, Auditing	Sample skills: Jenkins, Docker
Corporate Strategy: Setting overall scope and direction for a company.	Front-End Web Development: Developing the visual and interactive aspects of websites.
Sample skills: Strategic Analysis, Goal Setting	Sample skills: JavaScript, HTML
Data Governance: Ensuring proper management and security of data assets.	Graphic Design: Visual communication and problem-solving using typography, photography, and illustration.
Sample skills: Data Quality, Regulatory Compliance	Sample skills: Adobe Photoshop, Illustrator
Digital Content: Creating and managing online digital media.	Google Workspace: Suite of cloud computing and productivity tools.
Sample skills: Content Creation, Digital Marketing	Sample skills: Gmail, Google Docs
Diversity and Inclusion: Fostering a workplace culture respecting diversity.	Human-Centered Design: Design methodology placing human needs at the forefront.
Sample skills: Equity Training, Inclusion Policies	Sample skills: User Interviews, Prototyping
Employee Onboarding: Effectively integrating new hires into an organization.	Interaction Design: Creating engaging interfaces between users and digital products.
Sample skills: Orientation, Training Programs	Sample skills: Wireframing, Prototyping

coursera Global Skills Report 2025 | Appendix 71

Business	Technology
Employee Performance Management: Evaluating and improving employee performance. Sample skills: Performance Reviews, Goal Setting	IT Infrastructure: Managing and maintaining enterprise IT systems. Sample skills: Networking, Server Management
Enterprise Risk Management (ERM): Identifying and managing organizational risks. Sample skills: Risk Assessment, Risk Mitigation	Machine Learning Algorithms: Algorithms that allow software to learn from and make predictions on data. Sample skills: Neural Networks, Decision Trees
Environment Health and Safety: Ensuring workplace safety, environmental protection, and regulatory compliance. Sample skills: OSHA Compliance, Safety Audits	Object Oriented Design: Structuring software around objects and data. Sample skills: Encapsulation, Inheritance
Financial Planning: Managing finances to achieve business goals. Sample skills: Budgeting, Forecasting	Software Design: Designing structured and efficient software solutions. Sample skills: UML, Design Patterns
Financial Systems: Systems managing financial transactions and operations. Sample skills: ERP, Financial Software	Software Engineering: Systematic application of engineering principles to software development. Sample skills: Software Design, Code Review
Grammar: Rules for language structure and writing. Sample skills: Writing	System Software: Software managing and controlling hardware systems. Sample skills: Operating Systems, Device Drivers

COUISEIG Global Skills Report 2025 | Appendix 72

Business	Technology
Information Management: Efficiently managing organizational information assets.	User-Centered Design: Design processes focusing on user needs and experiences.
Sample skills: Data Governance, Information Retrieval	Sample skills: UX Research, Usability Testing
Leadership Development: Training individuals to enhance leadership skills.	User Experience: Enhancing user satisfaction through improved usability.
Sample skills: Coaching, Mentoring	Sample skills: User Research, Usability Testing
Leadership and Management: Coordinating teams to meet organizational goals.	Web Applications: Developing software applications accessed via web browsers.
Sample skills: Team Management, Decision Making	Sample skills: Authentication, Debugging
Management Accounting: Internal business accounting for decision-making.	Web Design: Creating aesthetically appealing and functional website layouts.
Sample skills: Budgeting, Cost Analysis	Sample skills: HTML, CSS, Responsive Design
Market Intelligence: Gathering insights for market competitivenes Sample skills: Competitor Analysis, Market Research	Web Development: Building, creating, and maintaining websites and web applications.
	Sample skills: Node.js, PHP
Marketing Psychology: Understanding consumer behavior to enhance marketing.	
Sample skills: Consumer Behavior, Market Research	

COURSEIG Global Skills Report 2025 | Appendix

73

Business

Organizational Development: Improving organizational effectiveness through strategic change.

Sample skills: Change Management, Team Building

Operational Excellence: Pursuing continuous improvement and efficiency.

Sample skills: Lean Six Sigma, Process Optimization

Organizational Leadership: Guiding and influencing organizational direction.

Sample skills: Vision Setting, Strategic Planning

Peer Review: Evaluating work by one or more peers for quality assurance.

Sample skills: Feedback, Critique

Process Analysis: Systematically evaluating business processes.

Sample skills: Workflow Mapping, Process Audits

Public Speaking: Presenting information effectively to a live audience.

Sample skills: Speech Preparation, Delivery Techniques

Regulatory Compliance: Adhering to laws and regulatory standards.

Sample skills: Compliance Audits, Regulatory Reporting

Securities (Finance): Financial instruments representing an ownership position.

Sample skills: Equities, Bonds

Social Media Management: Managing and overseeing an organization's social media presence.

Sample skills: Content Curation, Analytics

Strategic Leadership: Leading an organization strategically towards achieving its objectives.

Sample skills: Strategic Vision, Decision Making

Talent Management: Strategic employee recruitment, retention, and development.

Sample skills: Recruitment Strategies, Succession Planning

Writing: Producing clear, structured, and impactful written content.

Sample skills: Editing, Copywriting

Relationships between skills and content

03

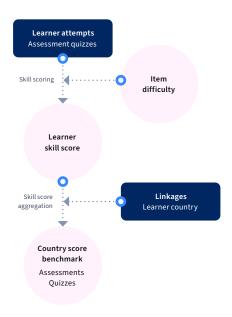
Skills are mapped to Coursera content using a large language model trained on instructor and learner inputs, occurrence frequency, and learner feedback. Coursera's catalog includes over 10,000 offerings.

Coursera skill benchmarking

Country skill scores aggregate individual learner competencies. Country scores require at least 250 learners in three competencies per domain. Scores are expressed as percentiles for comparability.

Third-party data integration

Our global skills index incorporates third-party country-level indicators from the World Bank and World Intellectual Property Organization (WIPO). This allows us to corroborate our on-platform scores with external metrics and captures a more holistic view of learner skill application in the economy.



We incorporate the following metrics from the World Bank:

- GDP per capita¹⁶⁴ (25%)
- Human Capital Index¹⁶⁵ (25%)
- Labor force participation rate¹⁶⁶ (25%)

We incorporate the following metrics from the World Intellectual Property Organization (WIPO):

Global Innovation Index (GII)¹⁶⁷ (25%)

The final skill proficiency score combines Coursera and third-party metrics.

Over-indexing skills methodology

Over-indexing identifies skills disproportionately popular in specific countries or regions. The methodology works as follows:

- 1. Compute the share of enrollments in courses teaching {skill S} overall (e.g., 20%)
- Compute the share of enrollments in courses teaching {skill S} from learners within group G (e.g., 30%)
- Compute the "skill-quotient" of {skill S} for group G as (e.g., 30% / 20% = 1.5)

The notion of whether a course teaches a skill is derived from the Coursera Skills Graph, described earlier in this appendix. A quotient above 1 indicates local or regional specialization.

02

03

04

About Coursera

Coursera was launched in 2012 by two Stanford Computer Science professors, Andrew Ng and Daphne Koller, with a mission to provide universal access to world-class learning. It's now one of the largest online learning platforms in the world, with over 175 million registered learners. 168

Coursera partners with over 350 leading university and industry partners to offer a broad catalog of content and credentials, including courses, Specializations, Professional Certificates, Guided Projects, and bachelor's and master's degrees. ¹⁶⁹ Institutions around the world use Coursera to upskill and reskill their employees, citizens, and students in fields such as data science, technology, and business. Coursera became a Delaware public benefit corporation and a B-Corp in February 2021.





coursera

Empower growth through transformative learning

Explore Coursera for Enterprise



03

02

Endnotes

- The Future of Jobs Report 2025 (World Economic Forum, 2025)
- 2024's Rising Content and Fastest Growing Skills for 2025 (Coursera, 2024)
- The Future of Jobs Report 2025 (World Economic Forum, 2025)
- Micro-Credentials Impact Report 2025 (Coursera, 2025)
- What the world learned on Coursera in 2023 and next year's mustknow skills (Coursera, 2023)
- Coursera celebrates AI Appreciation Day with new GenAl courses. Professional Certificate enhancements, and GenAl Academy for Teams (Coursera, 2024)
- As of April 31, 2025
- Micro-Credentials Impact Report 2025 (Coursera, 2025)

- The Future of Jobs Report 2025 (World Economic Forum, 2025)
- 10. 2024 Connected Consumer Survey (Deloitte, 2024)
- 11. 2024 ISC2 Cybersecurity Workforce Study (ISC2, 2024)
- 12. Reinventing enterprise models in the age of generative AI (Accenture, 2025)
- 13. The Future of Jobs Report 2025 (World Economic Forum, 2025)
- 14. Information Security Analysts (Bureau of Labor Statistics, 2025)
- 15. Micro-Credentials Impact Report 2025 (Coursera, 2025)
- 16. The Future of Jobs Report 2025 (World Economic Forum, 2025)
- 17. Ibid.
- 18. Micro-Credentials Impact Report 2025 (Coursera, 2025)

- 19. Ibid.
- Micro-Credentials Impact Report 2024 (Coursera, 2024)
- 21. As Skills-Based Hiring Grows, LinkedIn Has Yet to Find Its Place (Work Shift, 2025)
- 22. Closing the Gender Gap in GenAl Skills (Coursera, 2025)
- 23. Ibid.
- 24. How German companies can use Al's potential to augment the workforce (McKinsey, 2025)
- 25. The Future of Jobs Report 2025 (World Economic Forum, 2025)
- 26. Micro-Credentials Impact Report 2025 (Coursera, 2025)
- 27. Al tools show biases in ranking job applicants' names according to perceived race and gender (University of Washington, 2024)

- 28. PwC's 28th Annual Global CEO Survey (PwC, 2025)
- 29. Global Innovation Index (GII) (WIPO, 2024)
- 30. Labor force participation rate (World Bank, 2025)
- 31. Human Capital Index (HCI) (World Bank, 2020)
- 32. GDP per capita (World Bank, 2023)
- 33. Work Statistics 19th ICLS (International Labour Organization)
- 34. Al publications by country (OECD, 2024)
- Al Preparedness Index (IMF, 2023)
- 36. Micro-Credentials Impact Report 2025 (Coursera, 2025)
- 37. Ibid.
- 38. Southeast Asia quarterly economic review: Steady amid uncertainty (McKinsey, 2025)

coursera

02

04

- 39. New skills pathway into cyber-security field launched for new entrants, mid-careerists (The Straits Times, 2024)
- 40. Malaysia Digital Economy Blueprint
 (Economic Planning Unit Prime
 Minister of Malaysia, 2021)
- 41. <u>India's path to AI autonomy</u> (Atlantic Council, 2025)
- 42. The Future of Jobs Report 2025
 (World Economic Forum, 2025)
- 43. <u>Singapore Talent Shortage 2025</u> (ManpowerGroup, 2025)
- 44. Impact of AI on Singapore's Labor

 Market: Singapore (International

 Monetary Fund, 2024)
- 45. Ibid.
- 46. New skills pathway into cyber-security field launched for new entrants, mid-careerists (The Straits Times, 2024)
- 47. The Future of Jobs Report 2025
 (World Economic Forum, 2025)
- 48. Ibid.
- 49. Bridging the skills gap: Fuelling careers and the economy in South Korea (Economist Impact, 2023)

- 50. The Future of Jobs Report 2025
 (World Economic Forum, 2025)
- 51. 2024 AI Readiness Index (Cisco, 2024)
- 52. The Future of Jobs Report 2025
 (World Economic Forum, 2025)
- 53. Ibid.
- 54. Ibid.
- 55. Thailand's AI Strategy: Cultivating Talent and Supporting Start-ups (OpenGov, 2024)
- 56. New Al policy aims to transform economy (Bangkok Post, 2024)
- 57. Thailand 4.0 and its challenges (East Asia Forum, 2020)
- 58. Thailand national AI strategy and action plan (AI Thailand, 2022)
- 59. The Future of Jobs Report 2025
 (World Economic Forum, 2025)
- 60. National Strategy for Artificial Intelligence (Asia Policy Institute, 2022)
- 61. <u>Buku Panduan: Merdeka Belajar Kampus Merdeka</u> (Indonesian Ministry of Education and Culture, 2020)
- 62. The Future of Jobs Report 2025
 (World Economic Forum, 2025)

- 63. Malaysia Digital Economy Blueprint
 (Economic Planning Unit Prime
 Minister of Malaysia, 2021)
- 64. Malaysia Salary Guide 2025: Job Market
 Outlook and Trends (Randstad, 2024)
- 65. The Future of Jobs Report 2025
 (World Economic Forum, 2025)
- 66. Ibid.
- 67. Ibid.
- 68. Ibid.
- 69. <u>IBPAP: Philippines must upskill workforce</u> to ride AI wave (Manila Bulletin, 2024)
- 70. 2024 Work Trend Index Annual Report
 (Microsoft and LinkedIn, 2024)
- 71. State of data science and AI skills
 in India data and the art of smart
 intelligence (NASSCOM, 2024)
- 72. Ibid.
- 73. Closing the Gender Gap in GenAl Skills (Coursera, 2025)
- 74. Competitive Switzerland (Accenture, 2024)
- 75. Fit for the AI age: Microsoft invests 3.2 billion euros to more than double AI infrastructure and cloud capacities in Germany and to train specialists (Microsoft, 2024)

- 76. Global Skills Report 2024 (Coursera, 2024)
- 77. <u>Building a Skilled Cyber Security</u> Workforce in Europe (OECD, 2024)
- 78. <u>High-level summary of the AI Act</u> (EU Artificial Intelligence Act, 2024)
- 79. Micro-Credentials Impact Report 2025 (Coursera, 2025)
- 80. The Future of Jobs Report 2025
 (World Economic Forum, 2025)
- 81. Ibid.
- 82. Microsoft Study Reveals: Swiss Employees

 Eager to Delegate Tasks to Artificial
 Intelligence (Microsoft, 2023)
- 83. 2024 Work Trend Index Annual Report
 (Microsoft and LinkedIn, 2024)
- 84. The Future of Jobs Report 2025
 (World Economic Forum, 2025)
- 85. People at Work 2024: A Global Workforce
 View (ADP Research Institute, 2024)
- 86. How German companies can use
 Al's potential to augment the
 workforce (McKinsey, 2025)
- 87. The Future of Jobs Report 2025
 (World Economic Forum, 2025)

coursera

- Report: Occupations in 2030 (France Stratégie, 2022)
- 89. Digital professions: employment trends in 2024 (Labo Société Numérique, 2024)
- 90. The Future of Jobs Report 2025 (World Economic Forum, 2025)
- 91. Ibid.
- 92. AI skills could boost UK productivity and increase salaries (Amazon, 2024)
- 93. The Future of Jobs Report 2025 (World Economic Forum, 2025)
- 94. Ibid.
- 95. Ibid.
- 96. Ibid.
- 97. Ibid.
- 98. Ibid.
- The future of work in Turkey (McKinsey, 2020)
- 100. Assessing the Relationship between Artificial Intelligence and Female Labor Force from a Perspective of Social Equality (Turkish Economic and Social Studies Foundation, 2024)
- 101. Micro-Credentials Impact Report 2025 (Coursera, 2025)

- 102. Ibid.
- 103. 2024 Cybersecurity Skills Gap (Fortinet, 2024)
- 104. Global Skills Report 2024 (Coursera, 2024)
- 105. Micro-Credentials Impact Report 2025 (Coursera, 2025)
- 106. Productivity, Digitalization, and Artificial Intelligence in Peru (International Monetary Fund, 2024)
- 107. Ibid.
- 108. Latin American Artificial Intelligence Index (ILIA) Reconfirms Chile, Brazil and Uruguay as Leaders in the Region (UN ECLAC, 2024)
- 109. Chile launches national Al policy and introduces AI bill following UNESCO's recommendations (UNESCO, 2024)
- 110. The World Bank in Chile (World Bank, 2024)
- 111. Latin American Artificial Intelligence Index (ILIA) Reconfirms Chile, Brazil and Uruguay as Leaders in the Region (UN ECLAC, 2024)
- 112. Ibid.
- 113. The Future of Jobs Report 2025 (World Economic Forum, 2025)
- 114. Regulatory framework for artificial intelligence passes in Brazil's Senate (Mattos Filho, 2024)

- 115. The Future of Jobs Report 2025 (World Economic Forum, 2025)
- 116. Ibid.
- 117. 2024 Cybersecurity Skills Gap (Fortinet, 2024)
- 118. The Future of Jobs Report 2025 (World Economic Forum, 2025)
- 119. Ibid.
- 120. Satya Nadella, Microsoft Chairman and CEO, showcases Al's transformative power in Colombia (Microsoft, 2024)
- 121. The Future of Jobs Report 2025 (World Economic Forum, 2025)
- 122. Ibid.
- 123. Saudi Arabia launches \$100 Billion AI initiative to lead in global tech (CIO, 2024)
- 124. Saudi Arabia's Neom Signs \$5 Billion Deal for AI Data Center (Bloomberg, 2025)
- 125. Micro-Credentials Impact Report 2025 (Coursera, 2025)
- 126. Ibid.
- 127. The Future of Jobs Report 2025 (World Economic Forum, 2025)
- 128. Ibid.

- 129. We the UAE 2031 (Government of the United Arab Emirates, 2025)
- 130. The Future of Jobs Report 2025 (World Economic Forum, 2025)
- 131. Building on the Emiratisation success story (PwC, 2025)
- 132. Middle East Workforce Hopes and Fears Survey (PwC, 2023)
- 133. State of AI in the Middle East (Deloitte, 2024)
- 134. Workforce Development During **Qatar's Economic Transition** (Economic Research Forum, 2025)
- 135. Saudi Vision 2030 (Kingdom of Saudi Arabia, 2025)
- 136. Saudi Arabia launches \$100 Billion AI initiative to lead in global tech (CIO, 2024)
- 137. Saudi Arabia's Neom Signs \$5 Billion Deal for AI Data Center (Bloomberg, 2025)
- 138. The Future of Jobs Report 2025 (World Economic Forum, 2025)
- 139. Ibid.
- 140. Ibid.
- 141. Ibid.
- 142. The evolution of labour supply in Egypt (Economic Research Forum, 2024)

- 144. <u>Hopes and Fears Survey: Canadian</u> worker sentiment in 2024 (PwC, 2024)
- 145. Micro-Credentials Impact Report 2025 (Coursera, 2025)
- 146. <u>The Future of Jobs Report 2025</u> (World Economic Forum, 2025)
- 147. Ibid.
- 148. Ibid.
- 149. Ibid.
- 150. Generative AI and the future of work in America (McKinsey, 2023)
- 151. Global Skills Report 2024 (Coursera, 2024)
- 152. The Future of Jobs Report 2025
 (World Economic Forum, 2025)
- 153. <u>The Mobile Economy Sub-Saharan</u> Africa 2024 (GSMA, 2024)
- 154. How Nigeria is leading on digital transformation for a stronger economy
 (World Economic Forum, 2024)
- 155. Ibid.
- 156. <u>The Future of Jobs Report 2025</u> (World Economic Forum, 2025)

- 157. Ibid.
- 158. The Mobile Economy Sub-Saharan
 Africa 2024 (GSMA, 2024)
- 159. Ibid.
- 160. How Nigeria is leading on digital transformation for a stronger economy
 (World Economic Forum, 2024)
- 161. The Future of Jobs Report 2025
 (World Economic Forum, 2025)
- 162. How Nigeria is leading on digital transformation for a stronger economy
 (World Economic Forum, 2024)
- 163. <u>The Mobile Economy Sub-Saharan</u> <u>Africa 2024</u> (GSMA, 2024)
- 164. GDP per capita (World Bank, 2023)
- 165. <u>Human Capital Index (HCI)</u> (World Bank, 2020)
- 166. <u>Labor force participation rate</u> (World Bank, 2025)
- 167. Global Innovation Index (GII) (WIPO, 2024)
- 168. As of Mar 31, 2025
- 169. As of Mar 31, 2025

COUI'SEI'Q Global Skills Report 2025 | Appendix

80

coursera